

NFCC FACTBOOK 2006

# **TABLE OF CONTENTS**

Forw	<i>v</i> ard	2
Acad	lemic Overview  Total Headcount  Total FTE	
	Number of Degrees Awarded (2001-2006)	
	Student Success (NFCC GPA's compared to state average)	
	NFCC Grade Distribution (2001-2006)	
Enro	Ilment (2005-2006)	
	By Degree	6
	By County	
	By Gender	
	By Ethnicity	
	By Day and Time	10
Dista	ance Learning	
	Number of Online Courses (2001-2006)	
	Number of Online Students (2001-2006)	
	Breakdown of Online Students	11
Dual	Enrollment	
	Number and Cost of Students (2001-2006)	12
Finar	ncial Aid	
	Number of Awards	14
	Total Award Dollars	14
	Awards by County	15
Libra	ary	
	Circulation	17
	Use of Facilities and Services	17
Foun	ndation	
	Scholarship Dollars Awarded (2001-2006)	18
	Foundation Assets (2001-2006)	
Pers	onnel	
	Full-Time Employees by Degree (2005-2006)	19
	Full-Time Employees by Classification & Gender	
Finar	nces	
	General Fund Budget (2006-2007)	20
	General Fund Budget Expenditures (2005-2006)	

### **FORWARD**

The 2006 NFCC Fact Book is a compilation of information about North Florida Community College. The Fact Book is intended to provide the College community and others with a summary of institutional data that includes student demographics, enrollment, employee demographics, library resources, foundation information, and college finance and capital outlay. Information included in the Fact Book was gathered from a variety of sources including state publications and agencies and the NFCC database. Every effort has been made to ensure the accuracy of information.

We hope you will review this document closely and use it on a continual basis. Please take the time to provide the Office of Institutional Research with any feedback you may have concerning the Fact Book. This will give us the opportunity to consider suggestions for next year's effort. The degree to which people find the Fact Book informative and useful will be its principal measure of success.

Our sincere thanks are extended to the many people throughout the College who have offered their time, assistance, and patience toward this effort.

Dr. Jessica B. Webb

Executive Director
Office of Institutional Research
850-973-1683

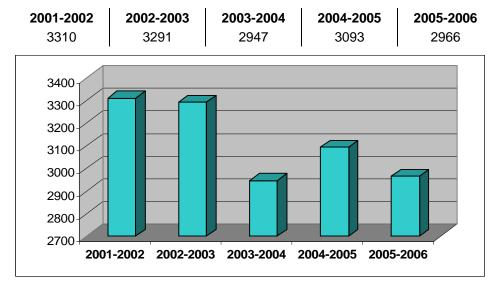
Mrs. Carolyn Thigpen

Coordinator
Office of Institutional Research
850-973-9434

http://www.nfcc.edu/instiresearch/home.html

# **ACADEMIC OVERVIEW**

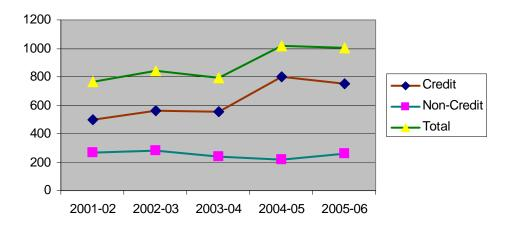
# Total Headcount (2001 - 2006 Academic Years)



Average class size is 20 students!

# Total FTE (full-time equivalent) (2001 – 2006 Academic Years)

	2001-02	2002-03	2003-04	2004-05	2005-06
Credit	497	558	554	799	748
Non- Credit	267	282	241	220	257
Total	764	840	795	1019	1005

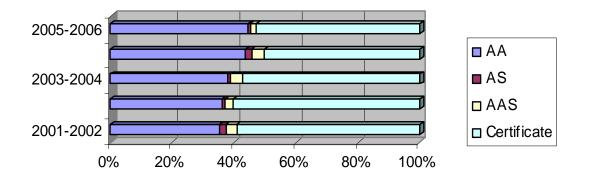



FTE is computed by dividing the total number of credit / clock hours by 30.

# **ACADEMIC OVERVIEW**

## Number of Degrees Awarded (2001 – 2006 Academic Years)

	2001-2002	2002-2003	2003-2004	2004-2005	2005-2006
AA	116	121	135	157	118
AS	7	4	4	7	2
AAS	12	9	13	15	5
Certificate	195	203	205	181	140
Total:	330	337	357	360	265





With small classes - usually less than 25 students - and caring instructors, NFCC offers an ideal learning environment.

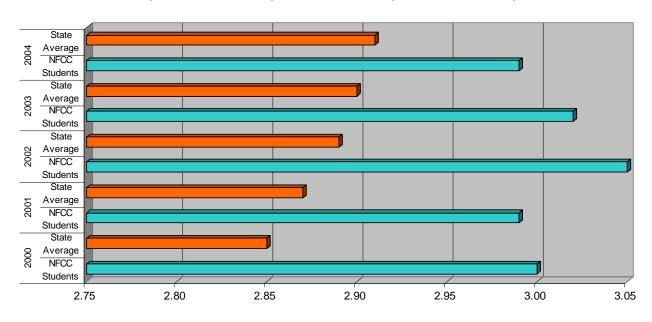
Students can participate in a variety of organizations, sports, music, theater, the student newspaper and many student-oriented campus events.

# **ACADEMIC OVERVIEW**

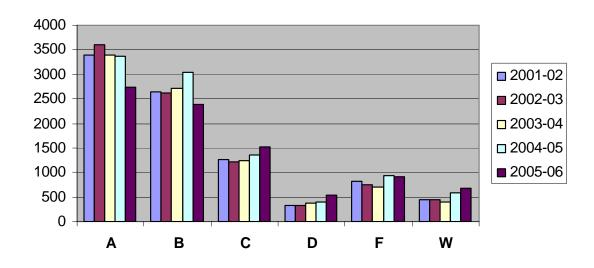
## Student Success ...

Mean Cumulative Grade-Point Averages for NFCC Graduates Transferring to Florida Public Universities:

2000		20	01	20	02	20	03	200	04	
	NFCC Students	State Average								
	3.00	2.85	2.99	2.87	3.05	2.89	3.02	2.90	2.99	2.91

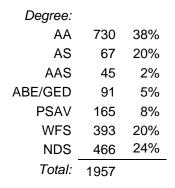


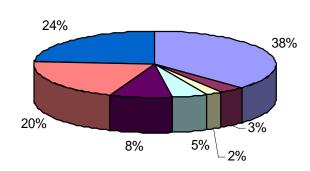
Grade distribution in NFCC courses (2001-2006):




#### By Degree ...

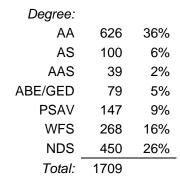
#### Fall 2005

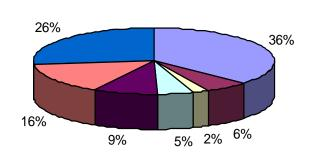


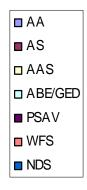




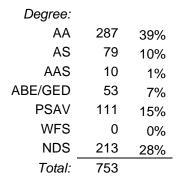
# Spring 2006

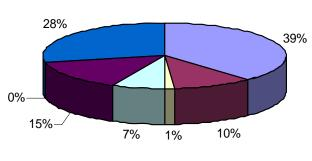







#### Summer 2006







AA = Associate in Arts

AS = Associate in Science

AAS = Associate in Applied Science

ABE/GED = Adult Basic Education / General Education Diploma

PSAV = Post-Secondary Adult Vocational Certificate

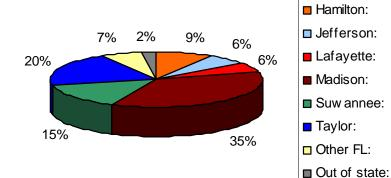
WFS = Workforce / Supplemental

NDS = Non Degree Seeking (includes dual-enrolled)

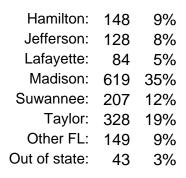
#### By County ...

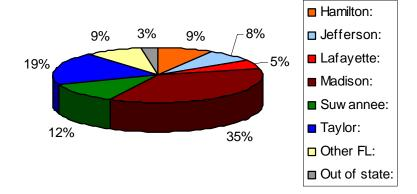
#### Fall 2005

Hamilton:	169	9%
Jefferson:	120	6%
Lafayette:	115	6%
Madison:	709	35%
Suwannee:	286	15%
Taylor:	385	20%
Other FL:	128	7%
Out of state:	43	2%



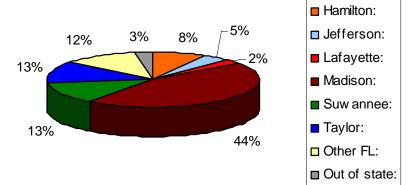
# Spring 2006





#### Summer 2006

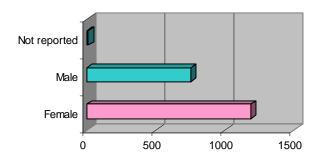
Hamilton:	59	8%
Jefferson:	34	5%
Lafayette:	17	2%
Madison:	334	45%
Suwannee:	95	13%
Taylor:	93	13%
Other FL:	87	12%
Out of state:	20	3%



# By Gender ...

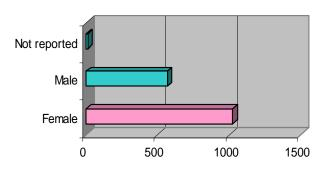
# Fall 2005

Female	1191	61%
Male	754	39%
Not reported	12	>1%



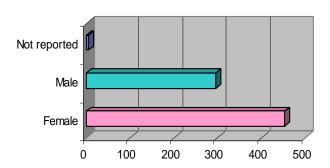
# Spring 2006

Female	1025	64%
Male	565	35%
Not reported	10	>1%



# Summer 2006

Female	452	60%
Male	295	39%
Not reported	5	>1%

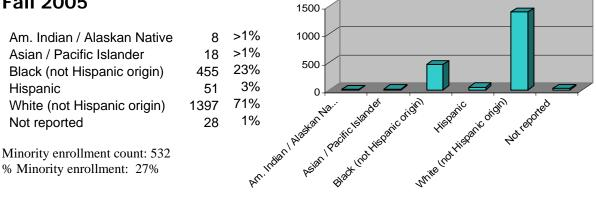


# History of College Presidents:

Dr. Marshall W. Hamilton	1958-1970
Dr. Stephen T. McMahon	1970-1978
Dr. Gary P. Sims	1978-1984
Dr. Robert W. Ramsay	1984-1987
Dr. William H. McCoy	1987-1995
Dr. Beverly M. Grissom	1996-2001
Mr. Morris G. Steen, Jr	2001-present

#### By Ethnicity ...

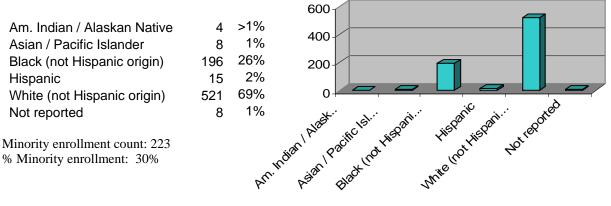




# Spring 2006

Spring 2000			1500
Am. Indian / Alaskan Native	5	>1%	1000
Asian / Pacific Islander	21	1%	1000
Black (not Hispanic origin)	380	24%	500
Hispanic	51	3%	
White (not Hispanic origin)	1119	70%	0
Not reported	24	2%	Newsker The Header of the Life of the Control of th
Minority enrollment count: 457 % Minority enrollment: 29%			digital bash and the bank and t
70 Miniority emoninent. 29%		M. K.	beight and the white the

## Summer 2006



# By Day and Time ...

# Fall 2005

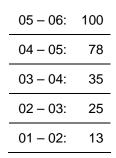
	Mon	Tue	Wed	Thu	Fri	Sat	Sun	Totals
8:00 - 8:50	379		388		370	57	17	1,211
8:00 – 9:15		510		515				1,025
9:00 - 9:50	483		463		384	9		1,339
9:30 – 10:45		324		356				680
10:00 - 10:50	240		210		195	22	22	689
11:00 – 12:15		369		367				736
11:00 – 11:50	350		350		280			980
12:30 - 1:45		247		237				484
12:00 – 12:50	211		211		181			603
1:00 – 1:50	278		284		136	17		715
2:00 - 3:15	81	33	35	47	8			204
3:30 - 4:45		33	16	16				65
After 5:00	413	537	302	476	138	25		1,891
Totals:	2,435	2,053	2,259	2,014	1,692	130	39	10,622

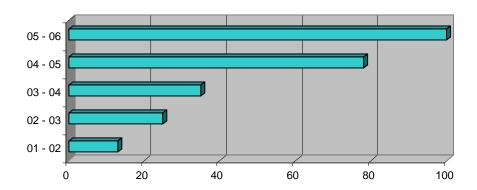
# $\pmb{Spring~2006}~\textit{This semester began the Mon/Wed or Tue/Thur 2-hour class format}\\$

	Mon	Tue	Wed	Thu	Fri	Sat	Sun	Totals
8:00 – 10:00	333	315	337	290	114	36	33	1,458
10:15 - 12:15	324	326	324	320	17	0	0	1,311
12:30 - 2:30	295	222	295	222	43	0	0	1,077
3:00 - 5:00	255	270	255	269	21	0	0	1,070
After 5:00	239	204	74	233	2	12	12	776
Totals:	1,571	1,418	1,392	1,442	197	48	45	6,113

# **DISTANCE LEARNING**

## Number of Online Courses (2002 – 2006) ...

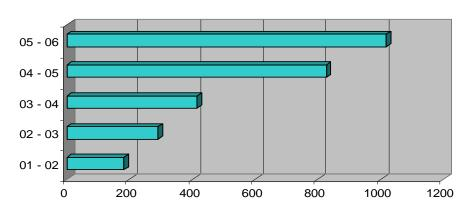




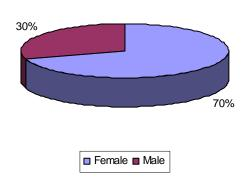
#### Student Demographics ...

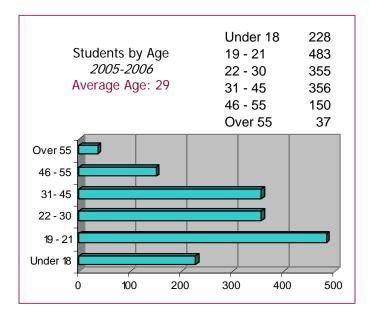
#### Number of Online Students 2001 - 2006

05 – 06:	765
04 – 05:	608
03 – 04:	338
02 – 03:	244
01 – 02:	171







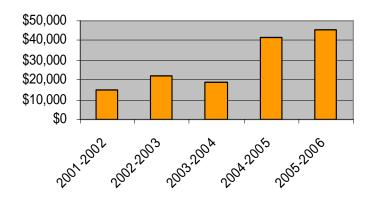


# **DUAL ENROLLMENT**

#### Number and Cost of Dual Enrolled Students (2002 - 2006) ...

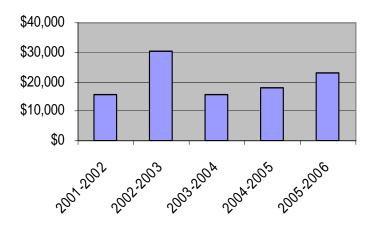
#### Hamilton:

	No. of	Credit	
	students	hrs.	Value
2001-2002	24	315	\$14,805
2002-2003	29	441	\$22,038
2003-2004	29	365	\$19,126
2004-2005	39	717	\$41,586
2005-2006	39	729	\$45,198



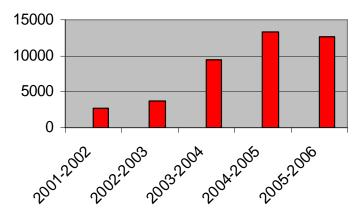
#### Jefferson:

	No. of	Credit	
	students	hrs.	Value
2001-2002	53	333	\$15,646
2002-2003	97	611	\$30,568
2003-2004	19	297	\$15,563
2004-2005	24	312	\$18,096
2005-2006	32	369	\$22,878



#### Lafayette:

	No. of	Credit	
	students	hrs.	Value
2001-2002	9	57	\$2,679
2002-2003	13	75	\$3,752
2003-2004	13	180	\$9,432
2004-2005	18	230	\$13,340
2005-2006	19	204	\$12,648

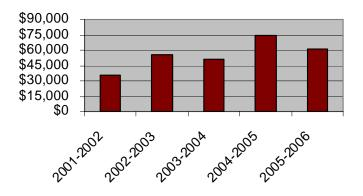


# **DUAL ENROLLMENT**

#### Number and Cost of Dual Enrolled Students (2002 - 2006) ...

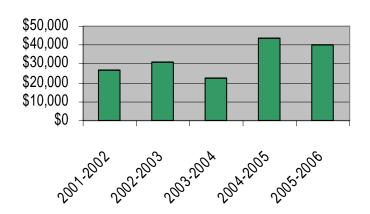
#### Madison:

	No. of	Credit	
	students	hrs.	Value
2001-2002	80	751	\$35,307
2002-2003	89	1,100	\$55,050
2003-2004	76	982	\$51,448
2004-2005	100	1,275	\$73,950
2005-2006	84	989	\$61,318



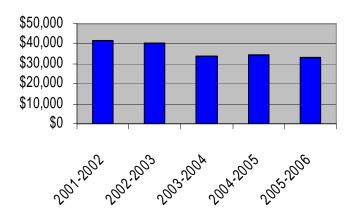
#### Suwannee:

	No. of	Credit	
	students	hrs.	Value
2001-2002	69	573	\$26,931
2002-2003	63	623	\$31,169
2003-2004	50	429	\$22,480
2004-2005	72	751	\$43,558
2005-2006	63	643	\$39,866



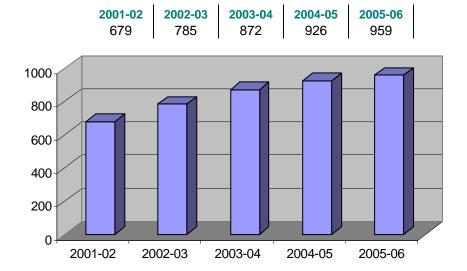
## Taylor:

	No. of	Credit	
	students	hrs.	Value
2001-2002	60	885	\$41,579
2002-2003	54	803	\$40,174
2003-2004	46	642	\$33,641
2004-2005	48	593	\$34,390
2005-2006	52	529	\$32,794

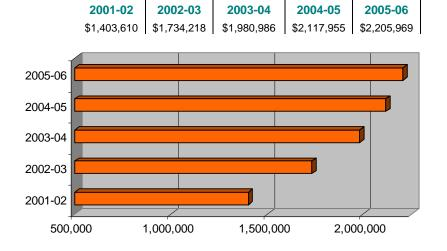


# FINANCIAL AID

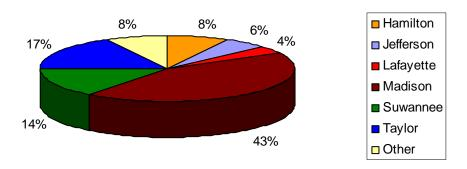
#### Number of Financial Aid Awards (2002 - 2006) ...



#### Dollar Amount of Financial Aid Awards (2002 - 2006) ...



## Distribution by County (2005 - 2006) ...

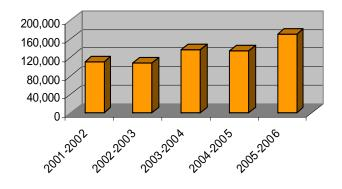


# FINANCIAL AID

## Awards by County (2002 – 2006) ...

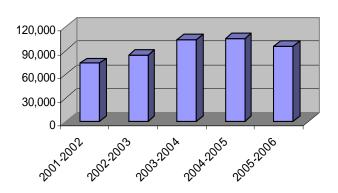
#### Hamilton

	# of Students	Amount Awarded
2001-2002	59	110,770
2002-2003	55	107,561
2003-2004	63	137,511
2004-2005	70	133,751
2005-2006	74	171,188
	Total:	660,781



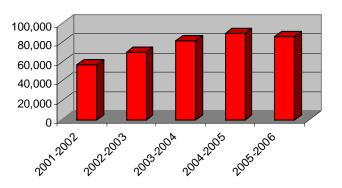
#### **Jefferson**

2005-2006	53	95,986
2004-2005	61	105.489
2003-2004	56	103,682
2002-2003	44	85,064
2001-2002	43	73,999
	# of Students	Amount Awarded



# Lafayette

	# of Students	Amount Awarded
2001-2002	27	57,265
2002-2003	31	69,690
2003-2004	36	81,916
2004-2005	34	89,694
2005-2006	37	85,787
	Total:	384,352

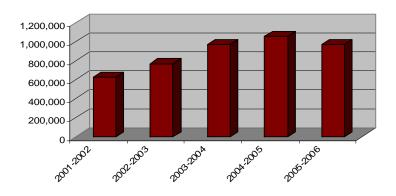


# FINANCIAL AID

# Awards by County (2002 – 2006) ...

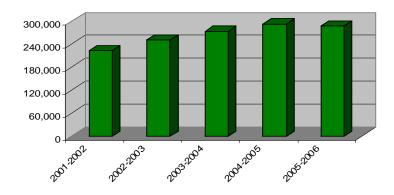
#### **Madison**

	# of Students	Amount Awarded
2001-2002	303	624,715
2002-2003	352	769,040
2003-2004	400	968,166
2004-2005	419	1,055,616
2005-2006	418	970,233
	Total:	4,387,770



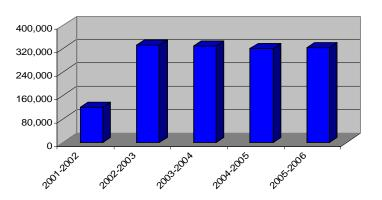
#### Suwannee

	# of Students	Amount Awarded
2001-2002	103	223,536
2002-2003	131	250,600
2003-2004	122	273,885
2004-2005	134	293,392
2005-2006	138	287,982
	Total:	1,329,395



# **Taylor**

	Total:	1,426,331
2005-2006	165	323,482
2004-2005	143	320,928
2003-2004	143	330,154
2002-2003	142	332,699
2001-2002	113	119,068
	# of Students	Amount Awarded



# **NFCC LIBRARY**

The Marshall Hamilton Library actively supports the curriculum and mission of North Florida Community College by providing access to quality learning resources and instructional services. The library promotes the use of electronic resources and seeks to provide its users with the competencies necessary to pursue their goals and to become productive members of the community. The Marshall Hamilton Library serves both on campus and remote access users. The Library enriches not only the college community but also NFCC's entire six-county district.

#### Use of Library Facilities and Services ...

#### 2005-2006 circulation:

Books:	18,398
Periodicals:	7,334
Database Searches:	72,753
Online Catalog Searches:	27,675

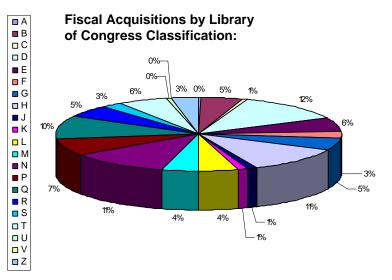
#### 2005-2006 collections:

Totals:	39,601
Electronic Databases:	46
Periodicals:	222
Audio Visual *:	3,858
Books (Circulating):	35,475

<sup>\*</sup> Audio Visual includes audiocassettes, DVDs, CDs, filmstrips, slides, video tapes)



- A: General Works
- B: Philosophy, Psychology, Religion
- C: Auxiliary Sciences of History
- D: History (General) And History of Europe
- E: History: America
- F: History: America
- G: Geography, Anthropology, Recreation
- H. Social Sciences
- J: Political Science
- K: Law
- L: Education
- M: Music and Books on Music
- N: Fine Arts
- P: Language and Literature
- Q: Science
- R: Medicine
- S: Agriculture
- T: Technology
- U: Military Science
- V: Naval Science
- Z: Bibliography, Library Science, Information Resources

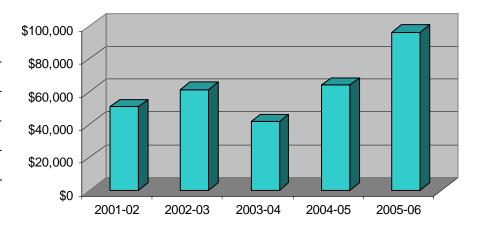


# **NFCC FOUNDATION**

The North Florida Community College Foundation, Inc. is a not-for-profit corporation. It is located on the campus in Madison, Florida and is fiscally separate from North Florida Community College. The purpose of the Foundation is to provide direct financial support for the students and programs of North Florida Community College. The Foundation seeks outright and deferred gifts, gifts-in-kind, and services of individuals in order to accomplish its mission.

#### Scholarships Awarded (2001-2006) ...

2001-02	\$51,055
2002-03	\$61,532
2003-04	\$41,804
2004-05	\$64,118
2005-06	\$96,184



#### Foundation Assets (2001-2006) ...

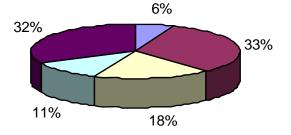
2001-02	\$1,190,508	\$2,500,000	
2002-03	\$1,272,527	\$2,000,000	
2003-04	\$1,686,443	\$1,500,000	
2004-05	\$2,106,447	\$1,000,000	
2005-06	\$2,486,030	\$500,000	
		\$0 2001-02 2002-03 2003-04 2004-05 2005-06	

NFCC serves six counties including Hamilton, Jefferson, Lafayette, Madison, Suwannee and Taylor and continually strives to meet the needs of the area. Accordingly, NFCC provides students with opportunities for continuing academic and life enrichment goals, for advancing skills, and for developing judgment and values necessary for responsible citizenship in a changing society.

# **Personnel**

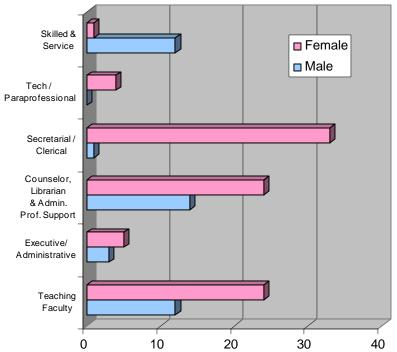
#### 2005-2006 Full-Time Employees by Degree ...

Doctorate: 8 6% Masters: 43 33% Bachelors: 24 18% Associate: 15 11% Other: 43 32% 133 | 100% Total:

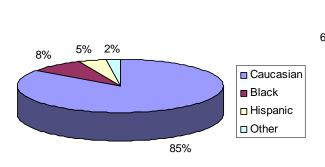




## Full-Time by Classification and Gender ...



	Male	Female
Teaching	12	24
Faculty	12	_ '
Executive /	3	5
Administrative	3	5
Counselor,		
Librarian & Admin.	14	24
Professional Supp.		
Secretarial /	1	33
Clerical	•	3
Tech /	0	4
Paraprofessional	U	4
Skilled & Service	12	1
	12	ı
Totals:	42	91



# **FINANCES**

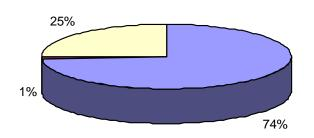
## **General Fund Budget 2006-2007**

# By Object:

Personnel Costs: \$6,354,483 74%

Capital Outlay: \$108,390 1%

Current Expenses: \$2,157,990 25%



□ Personnel Costs
■ Capital Outlay
□ Current Expenses

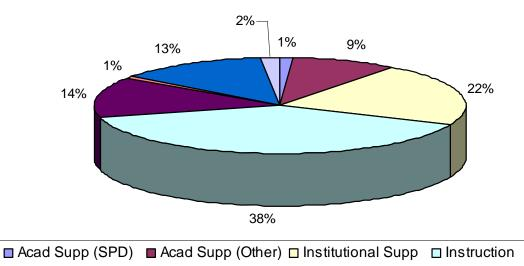
## **By Organizational Unit:**

■ Plant Operations

Academic Support - SPD	\$96,075	2%
Academic Support - Other	\$790,438	9%
Institutional Support	\$1,854,520	22%
Instruction	\$3,365,759	38%
Plant Operations	\$1,193,809	14%
Public Service	\$55,991	1%
Student Support	\$1,116,271	13%
Transfer Contengencies	\$148,000	1%

Total: \$8,620,863

■ Public Service



■ Student Support

■ Transfer Cont

# **FINANCES**

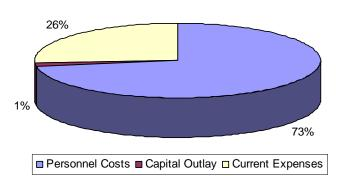
#### General Fund Budget Expenditures 2005-2006

## **Object Categories:**

Personnel Costs: \$5,850,999 73%

Capital Outlay: \$111,496 1%

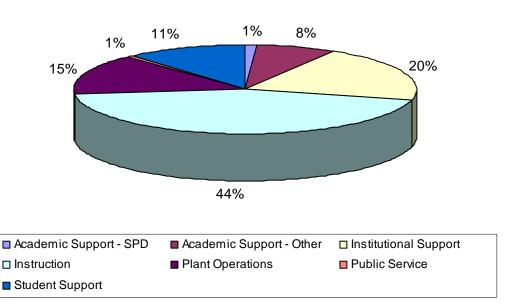
Current Expenses: \$2,118,405 26%



## **Organizational Categories:**

Academic Support - SPD: \$89,759 1% Academic Support – Other: \$609,307 8% **Institutional Support:** \$1,635,364 20% Instruction: \$3,594,213 44% Plant Operations: \$1,186,942 15% Public Service: \$54,082 1% Student Support: \$911,223 11%

Total: \$8,080,890



# **FACTBOOK 2005-2006**

Compiled by the NFCC Office of Institutional Research



325 NW Turner Davis Drive Madison, FL 32340

www.nfcc.edu

850-973-2288

Morris G. Steen, Jr.

President

NFCC is accredited by the Commission on Colleges of the Southern Association of Colleges and Schools (1866 Southern Lane, Decatur, Georgia; 404-679-4501) to award the associate degree. Web site address: WWW.SACS.ORG