



S Fact N Book

 \mathcal{O}



I



Preface



NORTH FLORIDA COMMUNITY COLLEGE 2013-2014 Academic Year Fact Book

325 NW TURNER DAVIS DRIVE MADISON, FL 32340 850-973-2288 <u>www.nfcc.edu</u>

> President John Grosskopf GrosskopfJ@nfcc.edu Phone 850-973-1601 Fax 850-973-1602

Office of Institutional Effectiveness, Research, and

> *Accreditation* Susan Taylor <u>TaylorS@nfcc.edu</u> Phone 850-973-1679 Fax 850-973-1684

Cheri Green GreenC@nfcc.edu Phone 850-973-1678 Fax 850-973-1684

NFCC Board of Trustees

Michael R. Williams, Chair, Madison County Ricky N. Lyons, Lafayette County Ann "Sharon" Benoit, Madison County Sandra Haas, Suwannee County Dawn Gunter, Taylor County Brantly Helvenston, Suwannee County William "Billy" Washington, Madison County Lloyd "Gary" Wright, Jefferson County

Purpose

The 2013-2014 North Florida Community College Fact Book provides information about NFCC and includes student, financial, and personnel data. The Office of Institutional Effectiveness, Research, and Accreditation has made every effort to ensure delivery of timely and accurate information. We hope you will use this publication on a continual basis. We welcome feedback and suggestions, and our measure of success is the degree to which people find this publication informative and useful.

Data has been compiled from IPEDS, State Accountability Reports, FLDOE Articulation Reports, U.S. Census Bureau, internal databases, and external higher education and economic websites. Data included from sources other than NFCC's internal databases are cited within this document underneath the relevant data/charts.

Every effort has been made to portray an accurate snapshot of North Florida Community College. However, if you have any questions or concerns about the facts and/or data within this document, please contact NFCC's Office of Institutional Effectiveness, Research, and Accreditation.

North Florida Community College is dedicated to the concept of equal opportunity and access. In accordance with Federal and State laws, and College policy, NFCC does not discriminate in any of its policies, procedures, or practices on the basis of age, color, sex, religion, national origin, race, creed, marital status, genetic information, or physical/mental disability. Inquiries regarding equity issues of any nature may be directed to Denise Bell, Equity Coordinator, 325 NW Turner Davis Drive, Madison, Florida 32340, call 850-973-9481 or email BellD@nfcc.edu.

Vision

To be our communities' first choice for education and cultural enrichment.

Mission

An exceptional college dedicated to an individualized and supportive academic atmosphere, accessible education, lifelong learning opportunities, and professional growth for our students and communities.

Values

Positive Attitude | Accountability | Commitment | Excellence | Respect

2012-2017 Strategic Plan

North Florida Community College is committed to excellence in teaching and learning and has identified the following institutional values upon which to base these efforts:

- **Positive Attitude** approach situations in an optimistic manner.
- Accountability demonstrate quality standards are being upheld.
- Commitment promise to provide the best service to our students and community.
- **Excellence** adhere to the highest standards of teaching, learning, and professionalism.
- Respect treat all individuals with fairness and dignity.

Goal #1: Improve performance accountability:

Create and maintain a sustainable and data-driven decision-making campus environment.

- **Objective 1.** Complete comprehensive program reviews. (Comprehensive Program Reviews)
 - a) Conduct comprehensive program reviews for all academic and non-academic departments.

b) Analyze student learning outcome assessment data and document continual improvement of instruction.

c) Conduct market surveys to ensure program offerings meet the educational needs of our students and district.

• Objective 2. Strengthen employee development. (Employee Development)

a) Provide leadership, development opportunities, and resources for staff and faculty to work effectively.

b) Align campus committee and work team assignments with identified employee interests and strengths.

- c) Analyze predicted employment changes and develop a succession plan.
- d) Develop an alluring employee recruitment package.
- e) Create and implement a comprehensive employee orientation.

Goal #2: Strengthen communication:

Strengthen information sharing procedures at North Florida Community College.

- **Objective 1.** Design and implement a plan to ensure information is effectively shared. (Campus Communication)
 - a) Create and implement a protocol to ensure internal and external communication.

- b) Identify and improve procedures and/or process to address employee concerns.
- **Objective 2.** Align institutional policies with comprehensive procedures. (Policies and Procedures)
 - a) Review all existing institutional policies for consistency.
 - b) Identify and develop procedures for each policy.
 - c) Develop operations manuals for department activities.
- **Objective 3.** Ensure students, faculty, and staff are knowledgeable about safety procedures on campus. (Safety)
 - a) Provide training to share the safety procedures and available resources.
 - b) Conduct drills to practice the safety procedures.
- **Objective 4.** Create a comprehensive campaign to brand the NFCC image. (Image)
 - a) Capture and publish stories about the impact of NFCC on students, alumni, employees, and the district.
 - b) Evaluate the mission and vision to ensure they reflect institutional values.

Goal #3: Increase resource acquisition and allocation:

Ensure campus funding acquisition, expenditures, and resource allocation are aligned with strategic plan.

- **Objective 1.** Increase funding and implement transparency related to financial resources. (Financial Resources)
 - a) Increase external funding through grants, donors, endowments, alumni, and other resources.
 - b) Implement a transparent process for budget planning and disbursement of funds.

c) Review foundation policies and procedures to best provide financial support to the widest range of students.

- d) Promote self-sufficiency for auxiliary enterprises on campus.
- Objective 2. Create and implement a comprehensive technology plan. (Technology)
 - a) Evaluate technology needs of students and employees.
 - b) Analyze and plan for future technology needs of students and employees.
 - c) Align technology purchase decisions with identifiable needs of students and employees.
- **Objective 3.** Create and implement a campus efficiency plan. (Sustainability)
 - a) Increase awareness of sustainability through professional development workshops.

b) Ensure all departments on campus include a sustainability goal in their institutional effectiveness plans.

Goal #4: Provide a holistic campus experience:

Provide a holistic campus experience for students, faculty, and staff.

• **Objective 1.** Develop an intentional and seamless recruitment, advising, and retention system. (Advising and Retention)

a) Analyze the existing advising, recruitment, and retention activities on campus and align them into a seamless delivery of services.

- b) Create a one-stop center for advising, recruitment, and retention.
- c) Analyze the scheduling needs of students, including time and location based on all student types.
- d) Increase graduation rates.
- Objective 2. Assess campus enrichment and support resources. (Resources)
 - a) Conduct satisfaction, usage, and needs surveys.
 - b) Integrate services to reflect optimal utilization and creativity.

Table of Contents

Preface	
Purpose	IV
Vision	V
Mission	V
Values	V
2012-2017 Strategic Plan	V
College Profile	1
Campus Location	3
Website	3
Established	3
Accreditation	3
Type of Institution	3
Degrees Offered	3
Other Awards	4
Tuition	6
Financial Aid	7
History	9
NFCC Offerings	10
Memberships	10
Location	11
The Campus	11
Campus Life	
Student Clubs and Organizations	19
Community Theatre	19
Performing Artist Series	19
Community Education	20
Education to Go (ed2go) Online Non-Credit Classes	20
Campus Security	21
The Student Population	23
Total Student Headcount	
Enrollment by Program	26
County Enrollment by Term	28
5 Year County Enrollment	29
District High School Graduates Enrolled	32
Enrollment by Gender	33
Enrollment by Age	34
Enrollment by Ethnicity	35
Enrollment Schedule by Day and Time	38
Instructor to Student Ratio	39
Average Class Size	
Student Success	
Degrees Awarded	
Graduates by Program	
First Time in College Retention & Success	
College Preparatory Retention & Success	
Vocational Placement	
Economic Success Measures	
NFCC Transfer Success	
Top Universities Receiving NFCC Graduates	
Grade Distribution	
Distance Learning	
Number of Online Courses	55

Number of Online Students	55
Online Student Demographics	56
Dual Enrollment	
Number and Cost of Dual Enrolled Student	59
Financial Aid	
Number of Financial Aid Awards	67
Dollar Amount of Financial Aid Awards	
Distribution by County	
Awards by County	
The Library	
Collections	
Circulation Statistics	73
Interlibrary Loan Statistics	
Orientation Sessions	
The Foundation	75
Scholarships Awarded	
Foundation Assets`	
Faculty and Staff	
Full-Time Faculty	
Full-Time Staff	
Full-Time Faculty and Staff	83
Finances	
General Fund Budget	
General Fund Expenditures	
Percent Distribution of Core Revenues	
Core Revenues per FTE Enrollment	89
Percent Distribution of Core Expenses	
Core Expenses per FTE Enrollment	
The District	
Hamilton County	93
Jefferson County	94
Lafayette County	95
Madison County	
Suwannee County	97
Taylor County	98
Economic Impact	
Perspective	.102
Student Perspective	.103
Taxpayer Perspective	.103
Taxpayer Perspective	.104
College Rankings	.105
Washington Monthly 2013 Community College Rankings	. 107
Glossary of Terms	.109
Glossary of Terms	
Campus Directory	.113
Campus Directory	
Campus Map	.118



College Profile

Campus Location

325 NW Turner Davis Drive Madison, Florida 32340

Website

www.nfcc.edu

Established

1958



Accreditation

North Florida Community College is accredited by the Southern Association of Colleges and Schools Commission on Colleges to award associate in arts degrees, associate in science degrees and career and technical certificates. Contact the Commission on Colleges at 1866 Southern Lane, Decatur, Georgia 30033-4097 or call 404-679-4500 for questions about the accreditation of North Florida Community College.

Type of Institution

Public

Degrees Offered

Associate in Arts Degree Program	Semester Credit Hours
Associate in Arts	60
Associate in Arts: Business Emphasis	60
Associate in Arts: Education Emphasis	60
Associate in Arts: Nursing Emphasis	60
Associate in Science Degree Program	Semester Credit Hours
Associate in Science: Business Administration	60
Associate in Science: Criminal Justice Technology	64
Associate in Science: Digital Media/Multimedia Technology	64
Associate in Science: Early Childhood Education	63
Associate in Science: Emergency Medical Services	73
Associate in Science: LPN-RN Bridge	72
Associate in Science: Nursing - RN	72

Other Awards

College Credit Certificates	Semester Credit Hours
Business Development and Entrepreneurship	25
Business Operations: Accounting/Budgeting	18
Business Operations: Management	18
Business Operations: Small Business Management	18
Child Care Center Management Specialization	12
Digital Media/Multimedia Authoring	12
Digital Media/Multimedia Instructional Technology	15
Digital Media/Multimedia Production	15
Digital Media/Multimedia Web Production	15
Human Resources Administrator	21
Network Security	30
Paramedic	42
Preschool Specialization	12

Career Technical Certificates	Clock Hours
Administrative Office Specialist	1050
Automation and Production Technology	600
Child Care Center Operations	45
Correctional Officer Basic Recruit	420
Corrections and Law Enforcement Basic Dual Cert	935
Crossover Correctional Officer to Law Enforcement	515
Crossover Law Enforcement to Correctional Officer	172
Early Childhood Professional	600
Firefighter	206
Law Enforcement Recruit	770
Medical Administrative Specialist	1050
Patient Care Technician	600
Pharmacy Technician	1050
Practical Nursing	1350

Applied Technology Diploma	Semester Credit Hours
Emergency Medical Technician	11













Tuition

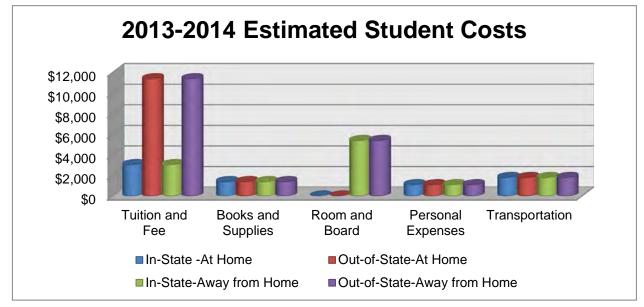
NFCC strives to keep its tuition costs low and competitive with other comparable educational institutions. Financial aid may be available to qualifying students through student loans, grants or scholarships.

2013-2014 Estimated Student Budget				
At Home	In-State	Out-of-State		
Tuition and Fees	\$3,054	\$11,400		
Books and Supplies	\$1,400	\$1,400		
Room and Board	\$0	\$0		
Personal Expenses	\$1,100	\$1,100		
Transportation	\$1,800	\$1,800		
Total	\$7,354	\$15,700		
Away from Home	In-State	Out-of-State		
Tuition and Fees	\$3,054	¢11 400		
	ψ0,004	\$11,400		
Books and Supplies	\$1,400	\$1,400		
Books and Supplies Room and Board		· · · · · · · · · · · · · · · · · · ·		
	\$1,400	\$1,400		
Room and Board	\$1,400 \$5,400	\$1,400 \$5,400		

....

NOTE: Cost is estimated. Tuition and fees are subject to change.

Source: IPEDS Data Institutional Profile 2013-2014



Source: IPEDS Data Institutional Profile 2013-2014

Typical tuition and required fees for full-time students: Academic year 2013-14

Level of student	In-state	Out-of-state
Undergraduate	\$2,994	\$11,460
Graduate		

Source: IPEDS Data Institutional Profile 2013-2014

Financial Aid

Student Financial Aid, 2012-13

	Percent Receiving Aid	Average Amount Aid of Received
All undergraduate students		
Any grant or scholarship aid	68%	\$4,566
Pell grants	56%	\$4,419
Federal student loans	0%	
Full-time, first-time, degree/certificate	e-seeking undergradua	ate students
Any student financial aid	88%	
Grants or scholarship aid	88%	\$5,063
Federal grants	69%	\$4,693
Pell grants	69%	\$4,6482
Other federal grants	67%	\$450
State or local grants and scholarships	51%	\$1,289
Institutional grants and scholarships	40%	\$1,451
Student loan aid	0%	
Federal student loans	0%	
Other student loans	0%	

Source: IPEDS Data Institutional Profile 2013-2014

Average net price of attendance for full-time, first-time, degree/certificate-seeking undergraduate students who paid the in-state tuition rate and were awarded grant or scholarship aid: 2010-11 - 2012-13

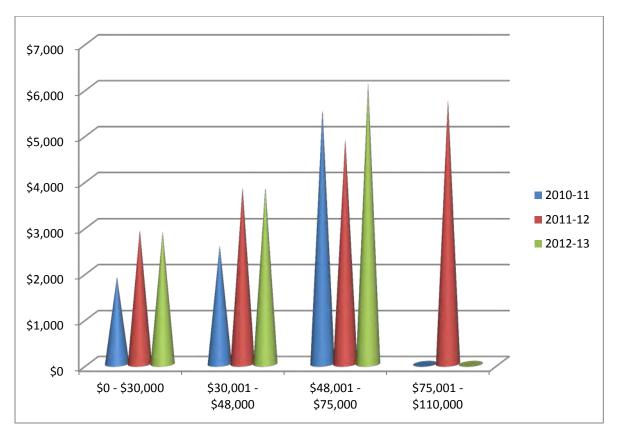


Source: IPEDS Data Institutional Profile 2013-2014

Average net price of attendance for full-time, first-time, degree/certificate-seeking undergraduate students who paid the in-state or in-district tuition rate and were awarded Title IV aid, by income: 2009-10 - 2011-12

Income	2010-11	2011-12	2012-13
\$0 - \$30,000	\$1,891	\$2,912	\$2,876
\$30,001 - \$48,000	\$2,572	\$3,830	\$3,845
\$48,001 - \$75,000	\$5,541	\$4,893	\$6,101
\$75,001 - \$110,000	\$0	\$5,742	\$0

Source: IPEDS Data Institutional Profile 2013-2014



Source: IPEDS Data Institutional Profile 2013-2014

History

The Florida Legislature of 1957 authorized North Florida Junior College and five other community colleges in the state. The counties of Hamilton, Lafayette, Madison, Suwannee, and Taylor were proposed as an area with need for a community junior college. In the establishment of the college area, Jefferson County replaced Suwannee County, with Suwannee County becoming a participating county in 1974.

In March 1958, Dr. Marshall W. Hamilton was appointed president of the new institution, and temporary academic and administrative quarters were secured in Madison. In September the first NFJC classes were organized. Ground was broken in January 1959 for the first permanent buildings, the Library and the Science Building. Suwannee River Junior College was established in 1959, with Dr. James J. Gardner, founding president, serving until 1961. Mrs. Jenyethel Merritt served as president until Suwannee River Junior College merged with NFJC in 1966.

Dr. Stephen T. McMahon served as president from 1970-1978; Dr. Gary P. Sims, 1978-1984; and Dr. Robert W. Ramsay, 1984-1987. Dr. William H. McCoy assumed the presidency on Aug. 1, 1987. On April 17, 1988, a tornado damaged many campus buildings and destroyed the Van. H. Priest Auditorium and Hardee Chapel.

In July 1995, the District Board of Trustees changed the name of the College from North Florida Junior College to North Florida Community College in order to better define the purpose of the institution.

Dr. McCoy retired in 1995. On January 2, 1996, Dr. Beverly M. Grissom became president. Dr. Grissom retired in 2001. Morris G. Steen, Jr. was named president of NFCC on March 1, 2002; he served as interim president from July 2001 through February 2002 before being named NFCC's seventh president. In 2008 the college celebrated its 50th year anniversary. Steen retired in 2008. John Grosskopf was named the eighth president of NFCC on Jan. 20, 2009.



NFCC Offerings

- Transferable college credit programs leading to the Associate in Arts Degree
- Workforce development programs leading to the Associate in Science Degree or technical certificates
- for occupational skills and employment
- Access to baccalaureate degree programs through partnerships with colleges and universities
- Personal, professional and academic development opportunities through credit and non-credit programs
- Partnerships with business, industry, government and other institutions to promote economic
- development and provide retraining opportunities for the district's workforce
- Support services to assist students in making educational, vocational and personal decisions
- Cultural, recreational and enrichment opportunities for students and residents of the community

Memberships

- American Association of Community Colleges
- Association of Florida Colleges
- Council for Higher Education Accreditation
- Florida Association of Colleges and Universities
- Florida Association of Collegiate Registrars and Admissions Officers
- Florida Association of Financial Aid Administration
- Florida Association of Veterans Education Specialization
- Florida Developmental Education Association
- Hamilton County Chamber of Commerce
- Lafayette County Chamber of Commerce
- Madison County Chamber of Commerce & Tourism
- Monticello-Jefferson County Chamber of Commerce
- National Association of College and University Business Officers
- National Council for Marketing and Public Relations
- Northeast Florida Education Consortium
- Southern Association of Colleges and Schools
- Suwannee County Chamber of Commerce
- Taylor County-Perry Chamber of Commerce
- The Florida College System

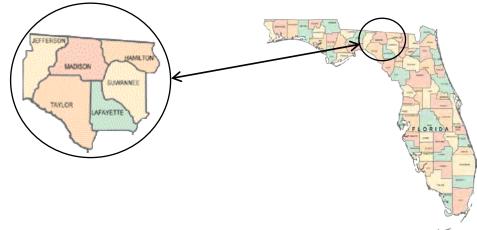


MEMBER OF

Location

NFCC is located in Madison, Florida at 325 NW Turner Davis Drive. Madison lies in the center of NFCC's six county service area (Hamilton, Jefferson, Lafayette, Madison, Suwannee, and Taylor Counties), off of I-10 near I-75, and is near such major Florida cities as Tallahassee and Jacksonville. NFCC is also just minutes away from the Georgia border and is a short distance from the Gulf of Mexico and cities bordering the Atlantic Ocean.

The City of Madison has a population of just over 3000; Madison County's total population is close to 20,000; and NFCC's six-county service area has a combined population of over 115,000 (figures based on data from the US Census Bureau website http://quickfacts.census.gov/qfd/index.html).



The Campus

Within walking distance of downtown Madison, the NFCC campus is situated on 165 acres of naturally beautiful property. The campus features a 20-acre outdoor environmental center, a 580-seat auditorium, a newly renovated fitness and wellness center, public art, one of the best college libraries in the state, and a state-of the-art science learning center and public safety training facility.

Madison's natural beauty, small town hospitality and proximity to larger cities make NFCC a wonderful place to learn.





Major NFCC Buildings

- Marshall W. Hamilton Library (1959, 1998)
- Developmental Education/Mathematics Classrooms (1959, 2008)
- Business Education Building (1961)
- Student Center (1962)
- Walter L. Bishop Administration Building (1963)
- Colin P. Kelly Fitness Center (1965, 2010)
- Fine Arts Building (1965)
- Testing Center (1965)
- General Classroom Building (1966)
- Maintenance Building (1967)
- Technology Center (1967, 2008)
- Career and Technical Education Center (1967)
- Administrative Services Center (1967)
- Van H. Priest Auditorium (1969, 1991)
- Hardee Center for the Arts (1993, 2009)
- Morris G. Steen, Jr. Science Learning Center (2007)
- Public Safety Academy Building (2008)

Other Named Buildings and Facilities



The Norman O. and Leone N. Protsman Bell Tower erected in 1992.

The Frank Cantey Softball Field dedicated in 1999.

The original Hardee Chapel was built in 1973 and dedicated to Mrs. Claire Hardee Parramore. It, along with several other buildings including Van H. Priest Auditorium, was destroyed by a tornado which swept the campus in 1988. The Hardee Center was built to replace the Hardee Chapel in 1993 and remodeled into the Hardee Center for the Arts in 2009.

The Developmental Education/Mathematics Classrooms Building, built in 1959, was originally named the A.J. Hargrove Science Building. It was renovated and renamed in 2008.

The Florida Collection, housed in the Marshall W. Hamilton Library was dedicated to the memory of Joe Akerman, professor of history at NFCC from 1965 - 2009. A memorial plaque was unveiled and the collection renamed the Joseph Alexander Akerman, Jr. Florida Collection on April 21st, 2013.

Bacot Art Gallery

The Bacot Art Gallery at NFCC was inaugurated in the autumn of 1975 and has been in continuous operation since that date. On March 3, 2006 a memorial plaque honoring the late Jules deRomand Bacot, professor of art and humanities at NFCC from 1969-1983, was unveiled and remains on display in the gallery. The Bacot Gallery is located in the Student Center, Bldg. 9.



Hardee Center for the Arts

In September 2009, the Hardee Center for the Arts opened in Bldg. 11. The Hardee Center for the Arts shows monthly exhibits of national and local artists. The Gallery is open Monday-Thursday, 10 a.m.-4 p.m.

Information on current or upcoming exhibits is available from the NFCC Art Department, (850) 973-1642, or online at <u>www.nfcc.edu/departments/academics/ visual-arts</u>.

Colin P. Kelly Fitness Center

The Colin P. Kelly Fitness Center (Bldg. 12) is NFCC's new, state-of-the-art fitness facility. The fitness room is fully loaded with cutting edge cardio and resistance training equipment. From resistance training machines, to free weights, basketball or volleyball, there is something for everyone looking to get active and stay healthy. The building also features multi-purpose rooms that accommodate activities such as yoga, fitness and aerobic classes, meetings and special events. The building was originally built in 1965 as the Colin P. Kelly Gymnasium. In 2010, renovations were completed and the building was renamed the Colin P. Kelly Fitness Center. A half-mile, outdoor walking track was also added to the campus during the renovations. The fitness center is open to current NFCC students. The Fitness Walking Trail is open to the public.

More information and operation hours are available at <u>www.nfcc.edu/fitness-and-wellness-center</u> or call (850) 973-1651.







Ladell Brothers Outdoor Environmental Center



The Ladell Brothers Outdoor Environmental Center was conceived in the fall of 1972 and gradually became a reality through state grants, local donations, and the hard work and dedication of the North Florida Community College faculty and student body. The nature center's main entrance, located on the northwest part of the campus, leads to the picnic area, which is the beginning and end of a series of nature trail loops.

Habitats included along the trails are stream, lake, swamp, mixed hardwood forest, agricultural field, and campus grasslands. The main purpose of the center is to serve as an outdoor classroom for the pursuit of environmental education. NFCC's surrounding school districts often use the center as an environmental study area. The Ladell Brothers Outdoor Environmental Center is also available for recreational uses and was named an official site for the Great Florida Birding Trail in 2003. Binoculars may be borrowed from the Morris G. Steen, Jr. Science Learning Center (Building 34).

Information about the nature center is available from the NFCC Science Department, (850) 973-1645, or online at www.nfcc.edu/communityprograms/nature-center.



Marshall W. Hamilton Library

The Marshall W. Hamilton Library at NFCC (Bldg. 4) offers a wealth of resources necessary for support of student learning both on site and at a distance. The Library features wireless Internet access indoors and out. Online resources consist of a catalog, full-text periodical databases and electronic books, email reference, and electronic renewal of library materials.

The Library provides comfortable and attractive surroundings for use of collections and encourages casual reading and browsing as well as serious research. Tables and small group areas offer various study settings and convenient access to collections. Thirty-nine computers allow students access to the Internet, email and the Microsoft Office suite of programs. A classroom houses full presentation equipment and a computer lab. The conference room offers comfortable seating where students can take advantage of a quiet study space or reserve it for larger study groups and meetings. Here students can also view DVDs or use the listening area for music CDs.

The library collections include 33,000 print books, 30,000 electronic books, over 100 electronic databases, 24 periodical subscriptions, and over 800



DVDs. The library website (<u>www.nfcc.edu/library</u>) provides an information portal for access to the library catalog, full-text databases, electronic books and library information. Professional librarians are willing to assist students with any research questions or help with library resources.





Van H. Priest Auditorium



The original Van H. Priest Community Center was erected in 1969 and dedicated in 1976. The Center was destroyed by a tornado in 1988. In 1991 a new center was "rebuilt to serve the people of Hamilton, Jefferson, Lafayette, Madison, Suwannee and Taylor Counties" and named Van H. Priest Auditorium.

Van H. Priest Auditorium (VHP) is home to NFCC graduation ceremonies, performances of the NFCC Artist Series and NFCC Community Theater, various other college activities and is rented for a variety of community events throughout the year. VHP seats 580 and has a performing stage with light and sound technical capabilities under the direction of experienced technical personnel. The Auditorium also has a lobby, ticket area, dressing rooms and loading dock.

The NFCC Artist Series presented its first program in 1959. Since that time it has continued to grow and bring excellent performing arts and arts education events to the community. Performances range from classical to contemporary and over the years, thousands have enjoyed shows as varied as

classical concerts, big band sounds, ballet, jazz and blues, country and rock tributes. children's theater events, and more. Performances are held at Van Η. Priest Auditorium. located on the NFCC campus in For Madison. Fla. more information about the auditorium call (850) 973-9429 or visit www.nfcc.edu/communityprograms/van-h-priest.



Wardlaw-Smith-Goza Conference Center



The NFCC Wardlaw-Smith-Goza Conference Center, listed in the Historic American Building Survey and the National Register of Historic Places, is a stately mansion representative of the classical revival architectural style popular during the nineteenth century. Benjamin Wardlaw, a prominent Madison resident, built the house in 1860. After 1871, succeeding members of the Chandler Holmes Smith family owned the house for over 100 years. In 1978, Mr. and Mrs. William M. Goza acquired the property and restored it to the beautiful historical treasure it is today. NFCC received ownership of the property in 1988 through a legislative appropriation to use the mansion as a conference and cultural center for the six counties served by the College.

For more information call (850) 973-9414 or visit

http://www.nfcc.edu/community-programs/wardlaw-smith-goza-conf-center.



Campus Life

Student Clubs and Organizations

NFCC provides a variety of opportunities for students to participate in College-sponsored student organizations. The following organizations allow students with similar interests a forum for discussing these interests and collaborating on projects to enhance learning in these areas.

- Art Club
- Astronomy Club
- Business Club
- Health Occupations Students of America (HOSA)
- Phi Theta Kappa (PTK)
- Save Our Animal Resources (SOAR)
- Sentinel Service Corp
- Student Government Association (SGA)
- Young Engineers Club



Students having common interests may form other clubs, groups, or organizations as approved by the Student Government Association and the Coordinator of Student Activities. Such activities may be related to courses, sports, service to the college and the community, publications, religion, and social life.

Community Theatre



Whether one desires the spotlight or enjoys being part of the backstage fellowship, the NFCC Sentinel Upstage Players has opportunities for students and community members alike. At least one major production is held in the Van H. Priest Auditorium each year, and auditions are open to the public.

Participants gain experience in acting, set construction, and design, and the technical aspects of the theater, such as lighting and sound. Audition dates are posted on campus and in the local newspapers. For information call (850) 973-9481 or visit

www.nfcc.edu/community-programs/community-theatre.

Performing Artist Series

The College presents a number of artists during the school year including musical groups, dance troupes and theatrical groups. Students may purchase tickets at discounted rates. Information about the NFCC Artist Series is available at www.nfcc.edu/community-programs/artist-series or contact the NFCC College Advancement Office at (850) 973-1653 or ArtistSeries@nfcc.edu.

Community Education

The Office of Student Activities offers a wide array of classes. These non-credit/non-certificate classes vary in length and cost. Offerings change from semester to semester. For a complete listing of classes, please refer to the Community Education web page at www.nfcc.edu/community-programs/community-education or call (850) 973-9481. There are no enrollment requirements for these classes. However, depending on the class, there may be some age restrictions.



Classes include, but are not limited to:

- Health and Fitness Classes
- Hunter Safety Classes
- Private Guitar Lessons
- Summer Camps for Children

NFCC is also a Community Training Center offering American Heart Association CPR courses on an as-needed basis.

Education to Go (ed2go) Online Non-Credit Classes

This program offers many online non-credit classes for the general public that are available all year in six-week blocks with two lessons per week. All classes are instructor facilitated. The variety of classes changes from term to term and enrollment dates are limited. For course descriptions and enrollment procedures, please refer to the ed2go schedule available online at the NFCC website (www.nfcc.edu) or call (850) 973-9481.

Program Courses

- ✓ Art, History, Psychology, & Literature
- ✓ Business and Accounting
- ✓ Certification Prep
- ✓ Child Care & Parenting
- ✓ Computer & Programming
- ✓ Desktop Publishing & Imaging
- ✓ Digital Photography & Digital Video
- ✓ Entertainment Industry Careers

- ✓ Family & Personal Enrichment
- ✓ Grant Writing & Nonprofit Management
- ✓ Health Care, Nutrition & Fitness
- ✓ Internet
- ✓ Languages
- ✓ Law and Legal Careers
- ✓ Math, Philosophy, & Science
- ✓ Personal & Career



Campus Security

Campus Security at North Florida Community College provides a safe and secure environment for students, faculty, staff, and guests.

Campus Escort

Campus Security will provide escorts (by foot or vehicle), upon request, to and from campus buildings and parking lots for students and employees. If you want someone to walk with you or you need a ride around Campus call Campus Security at 850-973-0280.

Campus Alerts

We now have the ability to send text messages to cell phones in order to notify NFCC students and employees in the event of a campus-wide emergency or closing due to inclement weather. Registering your phone takes only a few minutes, and you may register two devices as well as an alternate email address. This system will only be used for emergency messages at this time.

Firearms and Weapons Prohibitions

A safe and secure environment is a priority for fulfilling the mission of North Florida Community College. North Florida Community College is committed to maintaining a campus that is free of violence. This obligation includes eliminating recognized hazards from the campus community that contribute to violence or serious harm.

2013 Crime Statistics

Arrests – On-Campus	2010	2011	2012	2013
Illegal Weapons Possession	0	0	0	0
Drug Law Violations	0	0	0	0
Liguor Law Violations	0	0	0	0

Criminal Offenses – On-Campus	2010	2011	2012	2013
Murder/Non-negligent Manslaughter	0	0	0	0
Negligent Manslaughter	0	0	0	0
Sex Offenses – Forcible	0	0	0	0
Sex Offenses – Non-forcible (incest and statutory rape only)	0	0	0	0
Robbery	0	0	0	0
Aggravated Assault	0	0	0	0
Burglary	0	1	1	1
Motor Vehicle Theft	0	0	0	0
Arson	0	0	0	0

• The crime data reported by the institutions have not been subjected to independent verification by the U.S. Department of Education. Therefore, the Department cannot vouch for the accuracy of the data reported here.

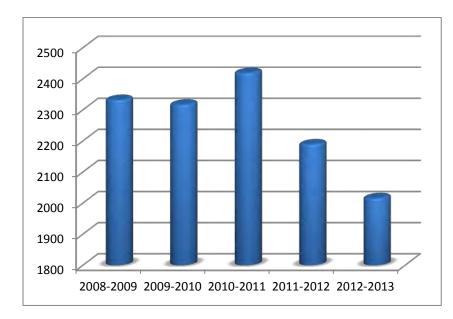
These data do not include incidents that: (a) took place off campus on public property immediately adjacent to and accessible from the Campus; (b) took place on
a noncampus building or property owned or controlled by a student organization that is officially recognized by the institution; or (c) incidents at buildings/property
owned or controlled by an institution but is not contiguous to the institution. For further information, see http://ope.ed.gov/security.



The Student Population

Total Student Headcount

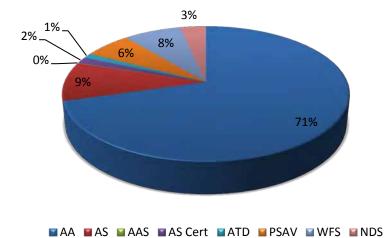
2009-2010	2010-2011	2011-2012	2012-2013	2013-2014
2317	2419	2189	2016	1805



Enrollment by Program

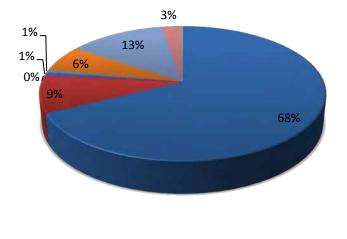
Fall 2013

Program	Number Enrolled	Percentage
AA	911	71%
AS	121	9%
AAS	1	0%
AS Cert	20	2%
ATD	15	1%
PSAV	81	6%
WFS	99	8%
NDS	44	3%
Total	1292	



Spring 2014

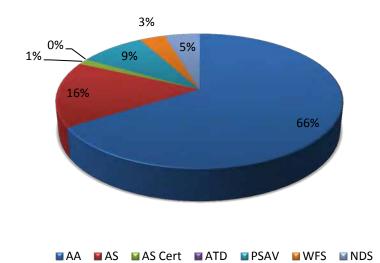
Program	Number Enrolled	Percentage
AA	835	68%
AS	110	9%
AAS	0	0%
AS Cert	12	1%
ATD	7	1%
PSAV	80	6%
WFS	157	13%
NDS	35	3%
Total	1236	



AA AAS AAS AAS AS Cert ATD PSAV WFS NDS

Summer 2014

Program	Number Enrolled	Percentage
AA	386	66%
AS	92	16%
AS Cert	8	1%
ATD	0	0%
PSAV	51	9%
WFS	20	3%
NDS	27	5%
Total	584	



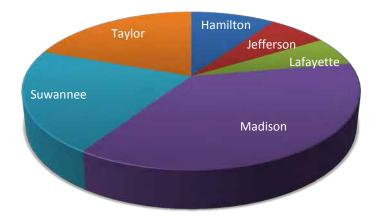
Legend of programs:

- AA: Associate in Arts
- AS: Associate in Science
- AAS: Associate in Applied Science
- ATD: Applied Technical Diploma
- PSAV: Post-Secondary Adult Vocational Certificate
- WFS: Workforce / Supplemental
- NDS: Non-Degree Seeking

County Enrollment by Term

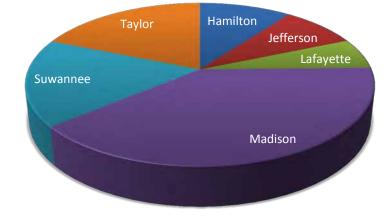
Fall 2013

County	Number Enrolled	Percentage
Hamilton	114	8.8%
Jefferson	79	6.1%
Lafayette	70	5.4%
Madison	438	33.9%
Suwannee	250	19.4%
Taylor	231	17.9%
Other FL	87	6.7%
Out of State	22	1.7%
Total	1291	



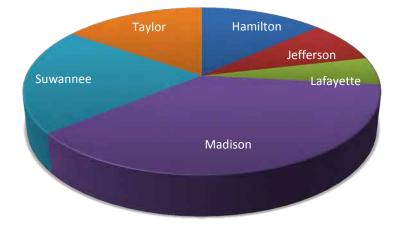
Spring 2014

County	Number Enrolled	Percentage
Hamilton	115	9.3%
Jefferson	95	7.7%
Lafayette	68	5.5%
Madison	443	35.9%
Suwannee	196	15.9%
Taylor	212	17.2%
Other FL	86	7.0%
Out of State	20	1.6%
Total	1235	



Summer 2014

County	Number Enrolled	Percentage
Hamilton	72	12.3%
Jefferson	44	7.5%
Lafayette	29	5.0%
Madison	203	34.8%
Suwannee	112	19.2%
Taylor	83	14.2%
Other FL	27	4.6%
Out of State	13	2.2%
Total	583	



5 Year County Enrollment

Hamilton		
09-10 192		
10-11	202	
11-12	184	
12-13	182	
13-14	185	

Jefferson

126

128

105

116

119

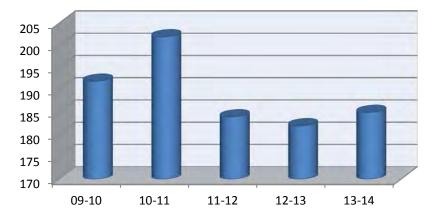
09-10

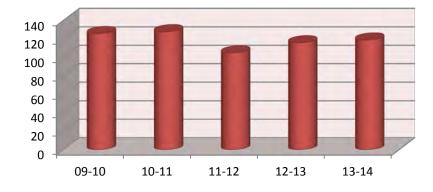
10-11

11-12

12-13

13-14

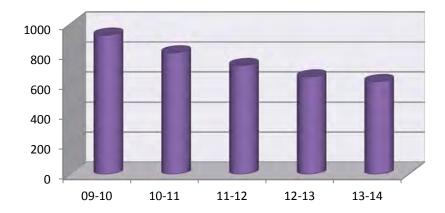


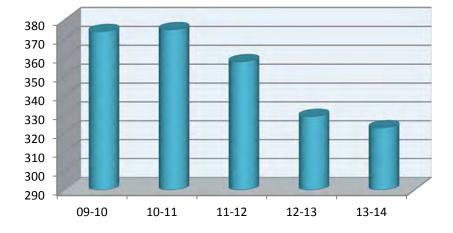


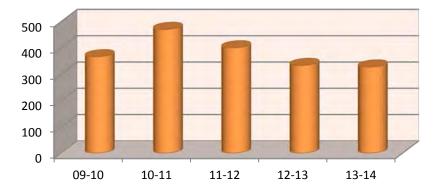
160 -		-0-			
140 -	-		-		
120 -		_	_	P	-
100 -			-	_	
80 -					
60 -					_
40 -					-
20 -					
0 -					
	09-10	10-11	11-12	12-13	13-14

Lafayette		
09-10	124	
10-11	157	
11-12	131	
12-13	108	
13-14	106	

Madison			
09-10 928			
10-11	810		
11-12	725		
12-13	649		
13-14	618		



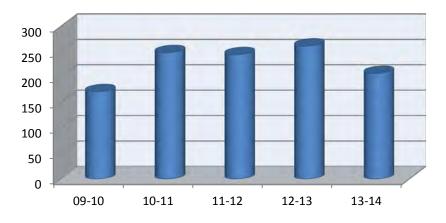


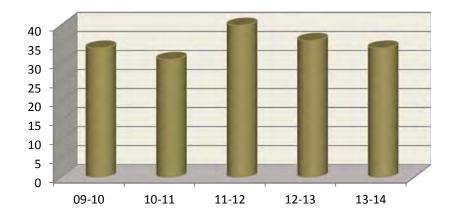


Suwannee		
09-10 374		
10-11	375	
11-12	358	
12-13	329	
13-14	323	

Taylor	
09-10	367
10-11	471
11-12	401
12-13	334
13-14	328

Other Florida	
09-10	172
10-11	249
11-12	245
12-13	262
13-14	208

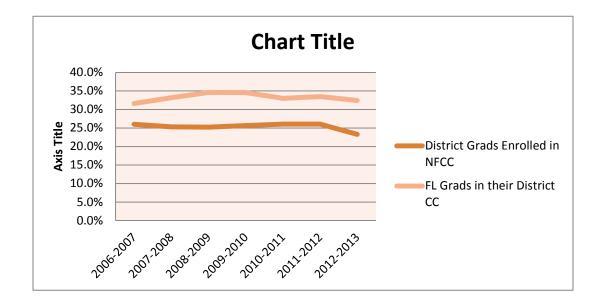




Out of State		
09-10	34	
10-11	31	
11-12	40	
12-13	36	
13-14	34	

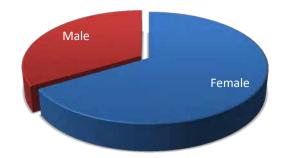
District High School Graduates Enrolled

	2006- 2007	2007- 2008	2008- 2009	2009- 2010	2010- 2011	2011- 2012	2012- 2013
District Grads Enrolled in NFCC	26.0%	25.3%	25.2%	25.7%	26.0%	26.0%	23.3%
FL Grads in their District CC	31.6%	33.2%	34.6%	34.6%	33.0%	33.5%	32.5%

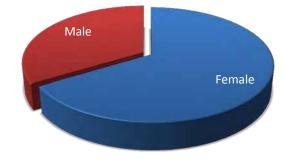


Enrollment by Gender

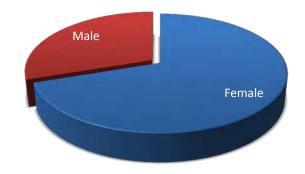
Fall 2013		
Female	856	66%
Male	435	34%



Spring 2014		
Female	814	66%
Male	414	34%

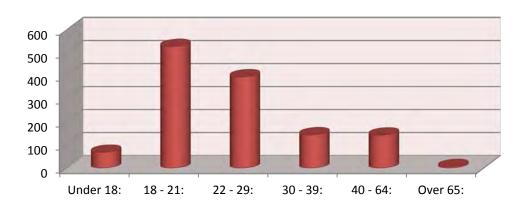


Summer 2014		
Female	406	70%
Male	176	30%

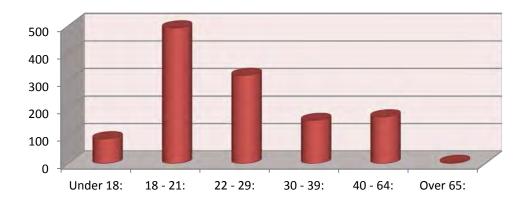


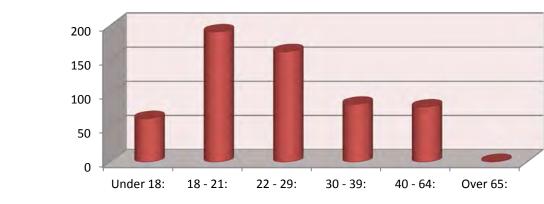
Enrollment by Age

Fall 2013	
Under 18:	69
18 - 21:	529
22 - 29:	397
30 - 39:	145
40 - 64:	144
Over 65:	7
Total:	1291
Average Age:	26



,



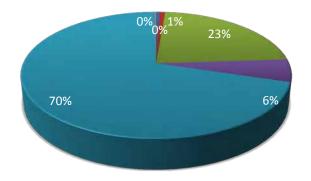


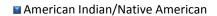
Summer 201	4
Under 18:	64
18 - 21:	191
22 - 29:	162
30 - 39:	85
40 - 64:	81
Over 65:	1
Total:	584
Average Age:	27

Enrollment by Ethnicity

FALL 2013

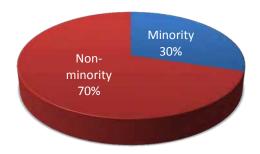
Ethnicity	Number	Percent
American Indian/Native American	7	1%
Asian/Pacific Islander	10	1%
Black (not Hispanic origin)	293	23%
Hispanic	74	6%
White (not Hispanic origin)	906	70%
Not reported	2	0%
Total	1292	





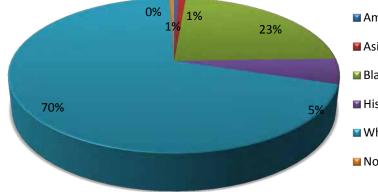
- Asian/Pacific Islander
- Black (not Hispanic origin)
- 📓 Hispanic
- White (not Hispanic origin)
- Not reported

	Number
Total minorities:	384
Total Non-minority:	906



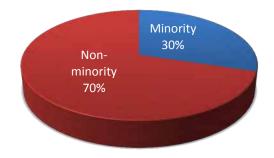
SPRING 2014

Ethnicity	Number	Percent
American Indian/Native American	6	0%
Asian/Pacific Islander	11	1%
Black (not Hispanic origin)	286	23%
Hispanic	65	5%
White (not Hispanic origin)	862	70%
Not reported	6	0%
Total	1236	



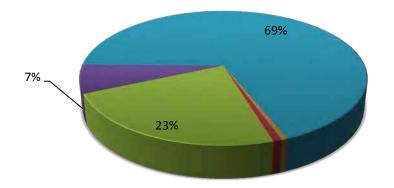
American Indian/Native American
Asian/Pacific Islander
Black (not Hispanic origin)
Hispanic
White (not Hispanic origin)
Not reported

	Number
Total minorities:	368
Total Non-minority:	862



SUMMER 2014

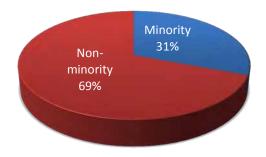
Ethnicity	Number	Percent
American Indian/Native American	1	0.2%
Asian/Pacific Islander	4	1%
Black (not Hispanic origin)	135	23%
Hispanic	40	7%
White (not Hispanic origin)	401	69%
Not reported	3	1%
Total	584	



American Indian/Native American

- Asian/Pacific Islander
- Black (not Hispanic origin)
- 📓 Hispanic
- White (not Hispanic origin)
- Not reported

	Number
Total minorities:	180
Total Non-minority:	401



Enrollment Schedule by Day and Time

Fall 2013

	Monday	Tuesday	Wednesday	Thursday	Friday	Saturday	Sunday
7:30 - 9:15 a.m.	419	357	419	378	171	47	22
9:15 - 10:45 a.m.	305	274	299	254	33	0	0
10:45 - 12:15 p.m.	166	120	166	123	22	0	0
12:15 - 1:45 p.m.	278	212	319	206	68	25	0
1:45 - 4:00 p.m.	104	154	104	116	0	0	0
4:00 p.m. or later	168	170	145	149	65	0	0

Spring 2014

	Monday	Tuesday	Wednesday	Thursday	Friday	Saturday	Sunday
7:30 - 9:15 a.m.	352	398	392	366	189	58	8
9:15 - 10:45 a.m.	205	208	210	197	49	0	0
10:45 - 12:15 p.m.	193	157	193	158	93	0	0
12:15 - 1:45 p.m.	199	155	185	161	33	30	0
1:45 - 4:00 p.m.	195	85	181	113	0	0	0
4:00 p.m. or later	123	162	114	133	50	0	0

Summer 2014

	Monday	Tuesday	Wednesday	Thursday	Friday	Saturday	Sunday
7:30 - 9:15 a.m.	144	172	153	193	17	1	1
9:15 - 10:45 a.m.	14	73	14	73	0	0	0
10:45 - 12:15 p.m.	0	0	0	0	0	0	0
12:15 - 1:45 p.m.	31	92	31	92	0	0	0
1:45 - 4:00 p.m.	11	11	11	11	0	0	0
4:00 p.m. or later	19	19	18	19	0	0	0

Instructor to Student Ratio

	Students	Courses	Instructors	Ratio
2009-2010	2317	634	105	22
2010-2011	2423	687	110	22
2011-2012	2189	620	102	21
2012-2013	2016	593	85	24
2013-2014	1805	510	79	23

Average Class Size

2012-2013	Credit	PSAV	College Prep
Fall	21	16	19
Spring	21	19	24
Summer	16	19	13

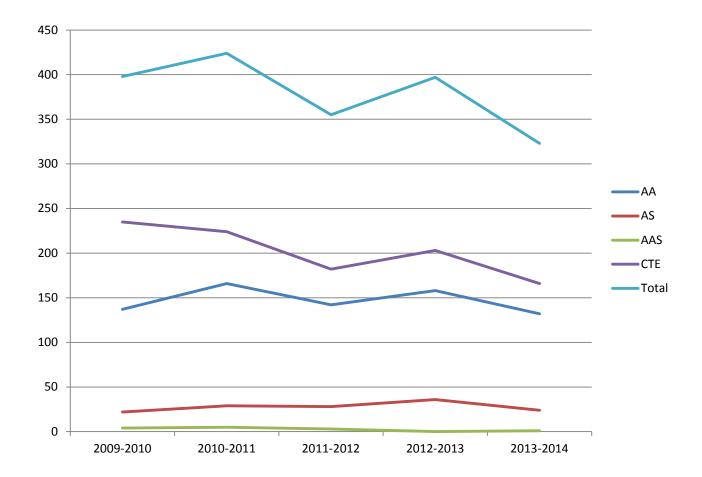
2013-2014	Credit	PSAV	College Prep
Fall	22	15	15
Spring	21	13	15
Summer	20	13	11



Student Success

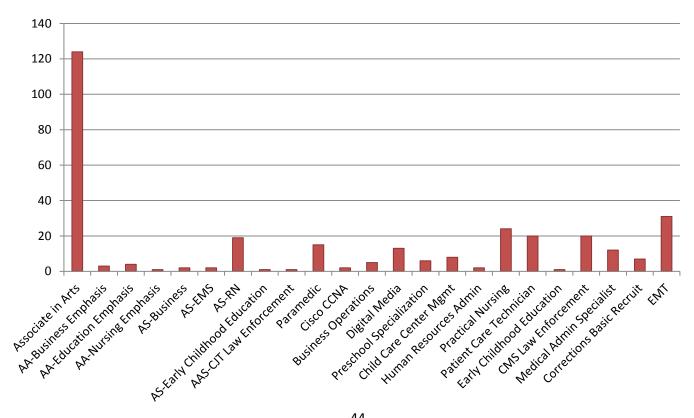
Degrees Awarded

	2009-2010	2010-2011	2011-2012	2012-2013	2013-2014
AA	137	166	142	158	132
AS	22	29	28	36	24
AAS	4	5	3	0	1
CTE	235	224	182	203	166
Total	398	424	355	397	323



Graduates by Program

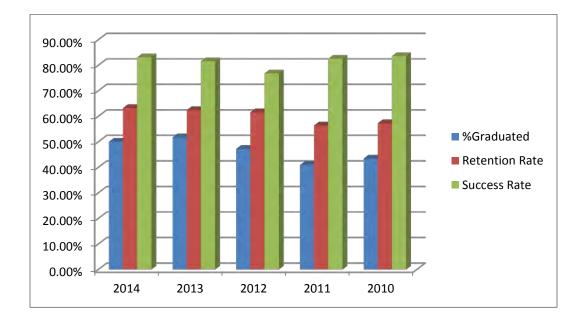
Associate in Arts	124
AA-Business Emphasis	3
AA-Education Emphasis	4
AA-Nursing Emphasis	1
AS-Business	2
AS-EMS	2
AS-RN	19
AS-Early Childhood Education	1
AAS-CJT Law Enforcement	1
Paramedic	15
Cisco CCNA	2
Business Operations	5
Digital Media	13
Preschool Specialization	6
Child Care Center Management	8
Human Resources Admin	2
Practical Nursing	24
Patient Care Technician	20
Early Childhood Education	1
CMS Law Enforcement	20
Medical Admin Specialist	12
Corrections Basic Recruit	7
EMT	31



First Time in College Retention & Success

	Cohort	%Graduated	Retention Rate	Success Rate
2014	136	50.00%	63.24%	83.09%
2013	141	51.77%	62.41%	81.56%
2012	125	47.20%	61.60%	76.80%
2011	149	40.90%	56.38%	82.55%
2010	152	43.42%	57.24%	83.55%

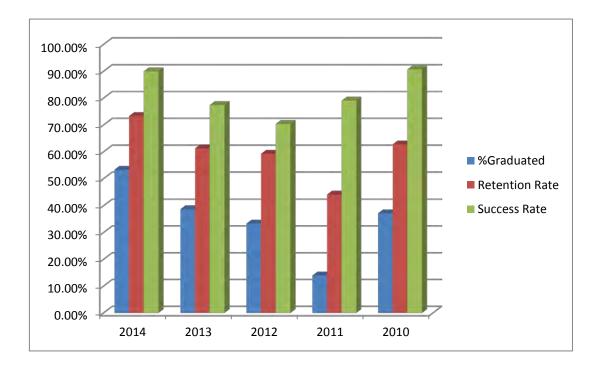
2014 tracking period Fall 2010 through 2014 2013 tracking period Fall 2009 through 2013 2012 tracking period Fall 2008 through 2012 2011 tracking period Fall 2007 through 2011 2010 tracking period Fall 2006 through 2010



College Preparatory Retention & Success

	Cohort	%Graduated	Retention Rate	Success Rate
2014	30	53.33%	73.33%	90.00%
2013	31	38.71%	61.29%	77.42%
2012	27	33.33%	59.26%	70.37%
2011	43	13.95%	44.19%	79.07%
2010	43	37.21%	62.79%	90.70%

2014 tracking period Fall 2010 through 2014 2013 tracking period Fall 2009 through 2013 2012 tracking period Fall 2008 through 2012 2011 tracking period Fall 2007 through 2011 2010 tracking period Fall 2006 through 2010



Vocational Placement

		2011-20			2010-20		2009-2010		
	Pool	Placed	% Placed	Pool	Placed	% Placed	Pool	Placed	% Placed
Emergency Medical Technician	25	17	68.00	13	13	100.00	32	22	68.75
Paramedic	20	18	90.00	5	5	100.00	9	7	77.78
Emergency Medical Services - AS									
Degree	1	1	100.00	2	2	100.00	3	3	100.00
Practical Nursing	34	34	100.00	6	6	100.00	18	18	100.00
Patient Care Technician	8	8	100.00	19	19	100.00	32	30	93.75
Nursing	19	19	100.00	1	1	100.00	17	17	100.00
Early Childhood Education - AS									
Degree	0	0	0.00	1	1	100.00	1	1	100.00
Early Childhood Education	7	4	57.14	6	6	100.00	2	1	50.00
Child Care Center Operations	9	6	66.67	0	0	0.00	0	0	0.00
Business Administration	2	2	100.00	0	0	0.00	0	0	0.00
Business Operations	3	3	100.00	0	0	0.00	0	0	0.00
Network Administrator	0	0	0.00	0	0	0.00	0	0	0.00
Administrative Assistant	0	0	0.00	4	4	100.00	2	2	100.00
Office Administration	0	0	0.00	0	0	0.00	1	1	100.00
Architectural Drafting	0	0	0.00	2	2	100.00	4	4	100.00
Mechanical Drafting	0	0	0.00	0	0	0.00	4	2	50.00
Digital Media/Multimedia									
Technology	0	0	0.00	0	0	0.00	0	0	0.00
Multimedia Authoring	1	1	100.00	0	0	0.00	0	0	0.00
Cisco CCNA Certificate	0	0	0.00	0	0	0.00	0	0	0.00
Correctional Officer	6	5	83.33	6	6	100.00	18	17	94.44
Criminal Justice Technology	2	1	50.00	2	2	100.00	2	2	100.00
Law Enforcement Officer	10	7	70.00	6	6	100.00	17	16	94.12
Correctional Officer to Law									
Enforcement Officer	12	11	91.67	6	6	100.00	0	0	0.00
Law Enforcement Officer to									
Correctional Officer	0	0	0.00	0	0	0.00	0	0	0.00
Total	159	137	86.16	79	79	100.00	162	143	88.27

Source: Accountability Outcome Measure 3 Part 2



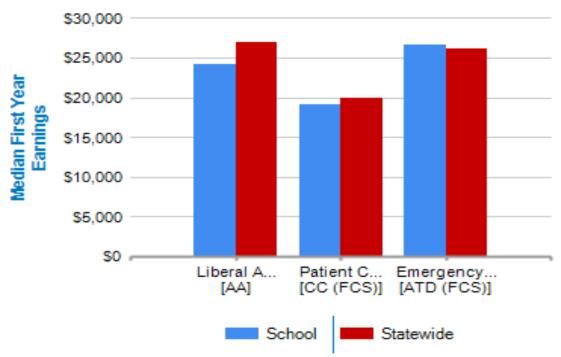
Economic Success Measures

1st Year Outcomes for 5 Graduating Classes 2007/08 - 2011/12

Degree Level		# of Graduates/ Completers	Total Found Employed Percent	Total Found Employed Full Time Percent	Median First Year Earnings	Found Continuing Education Percent	Public Assistance Percent
	12 disclosable programs	527	78%	57%	\$32,214	39%	21%
	Administrative Office Specialist	13	23%	8%	*	46%	85%
	Child Care Center Operations	11	64%	36%	*	36%	0%
	Correctional Officer	92	86%	66%	\$30,940	21%	17%
	Correctional Officer to Law Enforcement Officer (Crossover)	56	96%	89%	\$35,158	41%	0%
Taskalast	Drafting (Architectural)	18	56%	33%	*	44%	0%
Technical Certificate	Drafting (Mechanical)	11	45%	27%	*	18%	0%
Certificate	Early Childhood Education	30	63%	37%	\$19,068	43%	40%
	Law Enforcement Officer	87	75%	63%	\$32,440	32%	0%
	Law Enforcement Officer to Correctional Officer (Crossover)	*	100%	100%	*	0%	0%
	Patient Care Technician	131	63%	17%	\$19,200	63%	35%
	Practical Nursing	108	92%	86%	\$33,328	24%	10%
	Private Security Officer	*	57%	57%	*	0%	0%
	1 disclosable programs	129	78%	52%	\$26,636	38%	9%
Applied Technology Diploma	Emergency Medical Technology/Technician (EMT Paramedic)	129	78%	52%	\$26,636	38%	9%
	5 disclosable programs	118	86%	75%	\$44,580	28%	0%
	Business Administration	*	67%	67%	*	67%	0%
College Credit	EMT	29	72%	55%	\$37,630	34%	0%
Certificate	Paramedic	85	89%	81%	\$46,120	24%	0%
oortinoato	Executive Secretarial	*	100%	100%	*	0%	0%
	Digital Media/Multimedia	*	100%	0%	*	100%	0%
	4 disclosable programs	22	95%	86%	\$37,720	59%	0%
Acceptate in	Child Care Provider/Assistant	*	100%	83%	*	50%	0%
Associate in Applied Science	Computer Systems Networking and Telecommunications	*	0%	0%	*	0%	0%
Degree	Criminal Justice/Law Enforcement Administration	14	100%	93%	\$54,744	64%	0%
	Executive Secretarial	*	100%	100%	*	100%	0%
	4 disclosable programs	116	71%	61%	\$47,028	16%	0%
	Business Administration	*	0%	0%	*	100%	0%
Associate in Science	Computer Systems Networking and Telecommunications	*	0%	0%	*	0%	0%
	Emergency Medical Services	13	85%	77%	\$46,742	46%	0%
	Nursing, General	100	71%	61%	\$47,028	11%	0%
Associate in	1 disclosable programs	692	53%	28%	\$24,124	66%	9%
Arts Degree	Liberal Arts and Sciences/Liberal Studies	691	54%	28%	\$24,124	66%	9%
Educator	1 disclosable programs	70	76%	66%	\$35,472	4%	0%
Preparation Institute Certificate	Education, Other	70	76%	66%	\$35,472	4%	0%

Source: beyondeducation.org

Three Most Popular Disclosable Programs

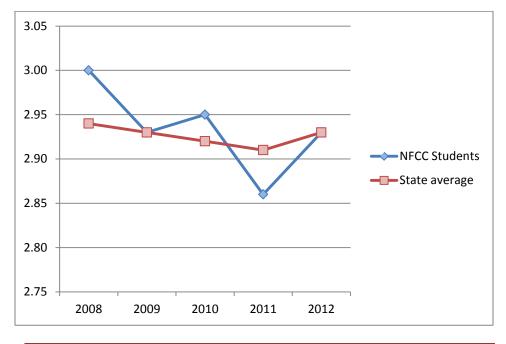


Source: beyondeducation.org



NFCC Transfer Success

Mean cumulative grade-point averages for NFCC graduates who transfer to Florida public universities



	2008	2009	2010	2011	2012
NFCC Students	3.00	2.93	2.95	2.86	2.93
State average	2.94	2.93	2.92	2.91	2.93

Source: Articulation Report Table 12

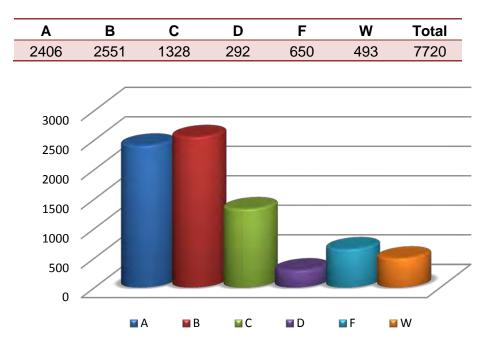
Top Universities Receiving NFCC Graduates

University	Average GPA
FSU – Tallahassee	2.95
FAMU – Tallahassee	2.72
UF – Gainesville	3.19
UCF – Orlando	3.10
UNF – Jacksonville	2.88
USF – Miami	2.50

Source: Articulation Report Table 12

Grade Distribution

All Courses 2013-2014



College Credit Courses 2013-2014

Α	В	С	D	F	W	Total
2003	2083	1175	274	535	421	6491

College Prep Courses 2013-2014

Α	В	С	D	F	W	Total
46	134	117	18	95	54	464

PSAV Courses 2013-2014

Α	В	С	D	F	W	Total
46	134	117	18	95	54	464

Online Courses 2013-2014

Α	В	С	D	F	W	Total
533	596	304	86	185	136	1840

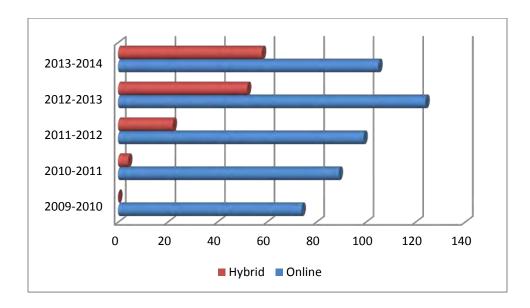


Distance Learning

Number of Online Courses

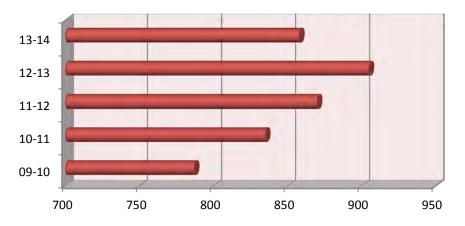
2013-2014

Year	Online	Hybrid
2009-2010	74	0
2010-2011	89	4
2011-2012	99	22
2012-2013	124	52
2013-2014	105	40

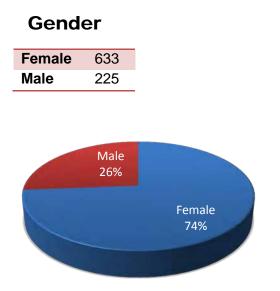


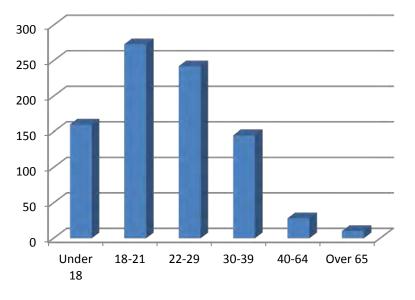
Number of Online Students

Year	# of		
	students		
09-10	787		
10-11	835		
11-12	870		
12-13	905		
13-14	858		



Online Student Demographics 2013-2014



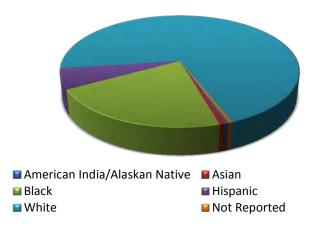



Age

Under 18	18-21	22-29	30-39	40-64	Over 65
160	273	242	145	28	10

Ethnicity

American Indian/Alaska Native:	
Asian:	6
Black:	184
Hispanic:	51
White:	610
Not Reported:	4

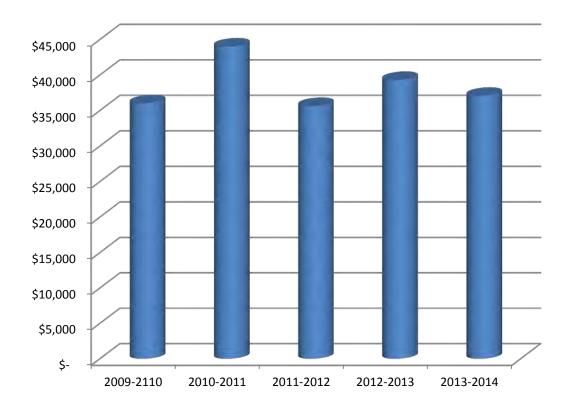




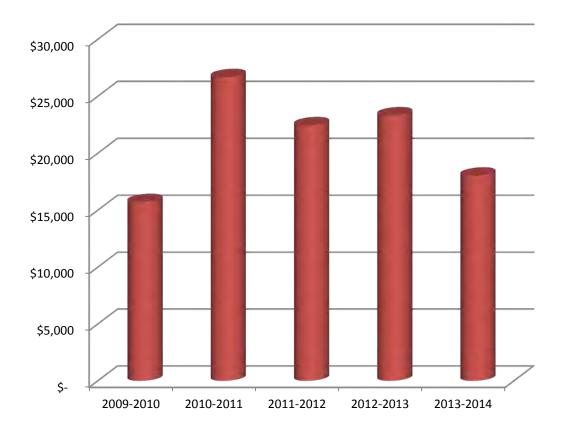
Dual Enrollment

Number and Cost of Dual Enrolled Student

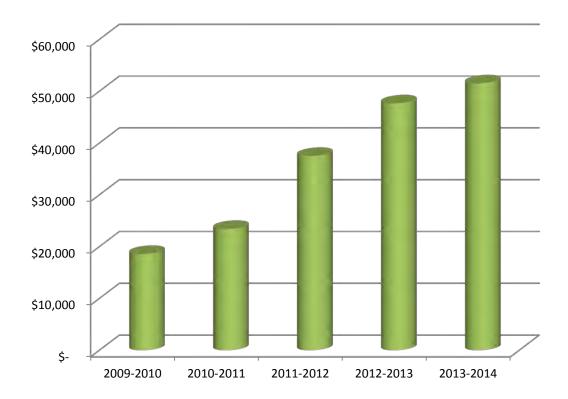
Hamilton							
	# of Students	Credit hours	County Value	Total NFCC DE Value	% Total DE Value		
2009-2110	44	438	\$ 36,004	\$ 222,105	16%		
2010-2011	37	500	\$ 44,000	\$ 300,754	15%		
2011-2012	30	381	\$ 35,624	\$ 299,668	12%		
2012-2013	42	386	\$ 39,295	\$ 341,946	11%		
2013-2014	40	364	\$ 37,055	\$ 354,060	10%		
5 Yr. Total	193	2069	\$ 191,978	\$ 1,518,534			



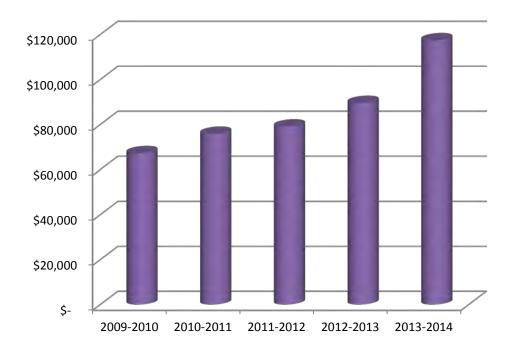
Jefferson								
	# of Students	Credit hours	County Value	Total NFCC DE Value	% Total DE Value			
2009-2010	20	191	\$ 15,700	\$ 222,105	7%			
2010-2011	40	303	\$ 26,664	\$ 300,754	9%			
2011-2012	22	240	\$ 22,440	\$ 299,668	7%			
2012-2013	21	229	\$ 23,312	\$ 341,946	7%			
2013-2014	21	177	\$ 18,019	\$ 354,060	5%			
5 Yr. Total	124	1140	\$ 106,135	\$ 1,518,534				



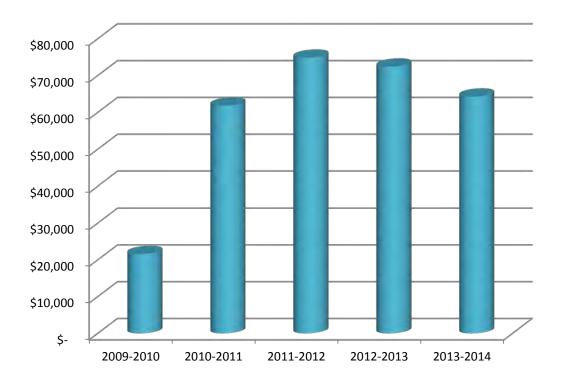
Lafayette								
	# of Students	Credit hours	County Value	Total NFCC DE Value	% Total DE Value			
2009-2010	27	226	\$ 18,577	\$ 222,105	8%			
2010-2011	33	266	\$ 23,408	\$ 300,754	8%			
2011-2012	40	401	\$ 37,494	\$ 299,668	13%			
2012-2013	46	468	\$ 47,642	\$ 341,946	14%			
2013-2014	43	506	\$ 51,511	\$ 354,060	15%			
5 Yr. Total	189	1867	\$ 178,632	\$ 1,518,533				



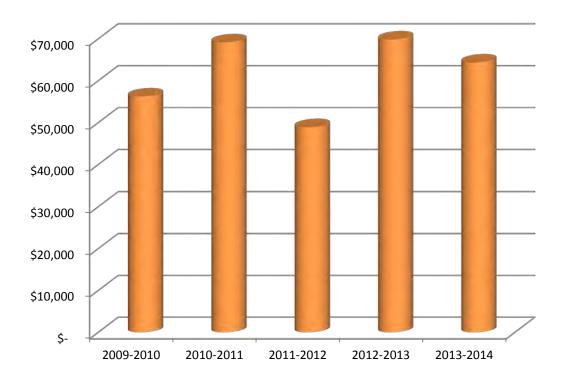
Madison								
	# of Students	Credit hours	County Value	Total NFCC DE Value	% Total DE Value			
2009-2010	73	817	\$ 67,157	\$ 222,105	30%			
2010-2011	65	861	\$ 75,768	\$ 300,754	25%			
2011-2012	67	845	\$ 79,008	\$ 299,668	26%			
2012-2013	79	879	\$ 89,482	\$ 341,946	26%			
2013-2014	88	1153	\$ 117,375	\$ 354,060	33%			
5 Yr. Total	372	4555	\$ 428,790	\$ 1,518,533				



Suwannee					
	# of Students	Credit hours	County Value	Total NFCC DE Value	% Total DE Value
2009-2010	32	262	\$ 21,536	\$ 222,105	10%
2010-2011	64	702	\$ 61,776	\$ 300,754	21%
2011-2012	78	800	\$ 74,800	\$ 299,668	25%
2012-2013	68	711	\$ 72,380	\$ 341,946	21%
2013-2014	82	631	\$ 64,236	\$ 354,060	18%
5 Yr. Total	324	3106	\$ 294,728	\$ 1,518,534	



Taylor					
	# of Students	Credit hours	County Value	Total NFCC DE Value	% Total DE Value
2009-2010	69	684	\$ 56,225	\$ 222,105	25%
2010-2011	67	786	\$ 69,138	\$ 300,754	23%
2011-2012	46	523	\$ 48,901	\$ 299,668	16%
2012-2013	53	686	\$ 69,835	\$ 341,946	20%
2013-2014	41	632	\$ 64,338	\$ 354,060	18%
5 Yr. Total	276	3311	\$ 308,436	\$ 1,518,534	

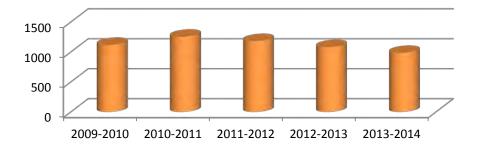




Financial Aid

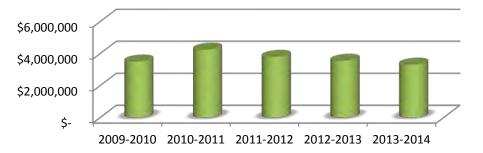
Number of Financial Aid Awards

Number of Awards		
2009-2010	1117	
2010-2011	1253	
2011-2012	1181	
2012-2013	1081	
2013-2014	983	



Dollar Amount of Financial Aid Awards

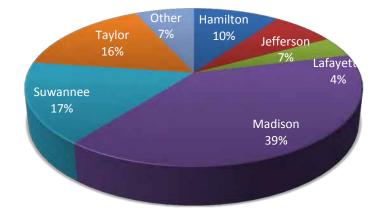
Dollar Amount of Awards				
2009-2010	\$ 3,501,192			
2010-2011	\$ 4,243,146			
2011-2012	\$ 3,794,543			
2012-2013	\$ 3,549,951			
2013-2014	\$ 3,308,165			



Distribution by County

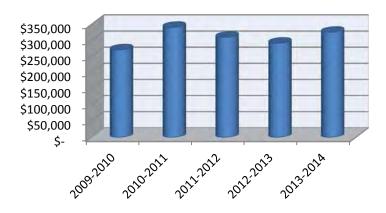
2013-2014

By County		
Hamilton	\$	326,055
Jefferson	\$	237,528
Lafayette	\$	136,596
Madison	\$	1,302,902
Suwannee	\$	550,029
Taylor	\$	531,234
Other	\$	223,820
Total	\$	3,308,165
10(01	<u>ب</u>	3,300,103

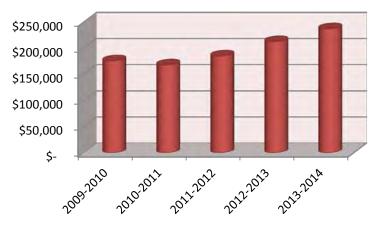


Awards by County

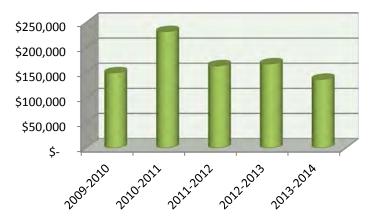
Hamilton				
	# of Students		/ards aid	
2009-2010	91	\$	271,452	
2010-2011	100	\$	341,311	
2011-2012	92	\$	310,662	
2012-2013	92	\$	292,243	
2013-2014	90	\$	326,055	



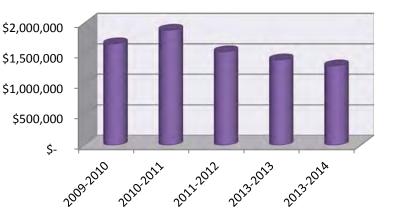
Jefferson				
	# of Students		Awards Paid	
2009-2010	60	\$	175,920	
2010-2011	58	\$	168,150	
2011-2012	66	\$	185,296	
2012-2013	70	\$	212,836	
2013-2014	71	\$	237,528	



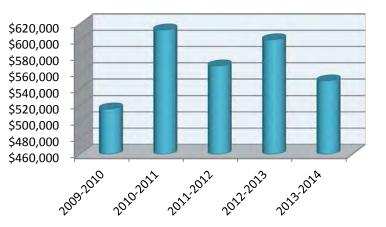
Lafayette				
	# of Students		Awards Paid	
2009-2010	46	\$	149,573	
2010-2011	68	\$	231,694	
2011-2012	51	\$	163,660	
2012-2013	46	\$	167,442	
2013-2014	40	\$	136,596	



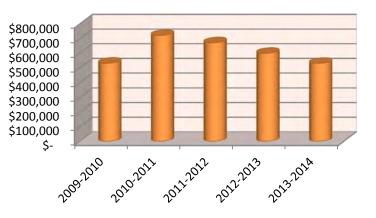
	Madison	
	# of Students	Awards Paid
2009-2010	516	\$ 1,666,185
2010-2011	539	\$ 1,889,842
2011-2012	501	\$ 1,534,922
2013-2013	427	\$ 1,401,654
2013-2014	392	\$ 1,302,902



Suwannee				
	# of Students		Awards Paid	
2009-2010	164	\$	515,958	
2010-2011	177	\$	612,692	
2011-2012	164	\$	568,508	
2012-2013	174	\$	600,683	
2013-2014	159	\$	550,029	



	Taylor	
	# of Students	Awards Paid
2009-2010	169	\$ 532,456
2010-2011	216	\$ 722,461
2011-2012	208	\$ 672,185
2012-2013	191	\$ 600,042
2013-2014	171	\$ 531,234



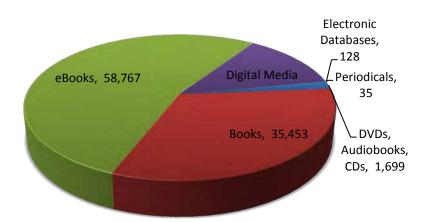


The Library

Collections

2013-2014

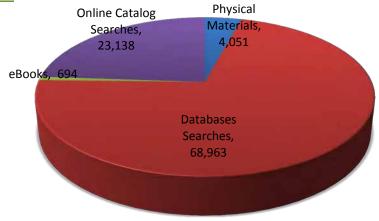
Collection	2013-2014
DVDs, Audiobooks, CDs	1,699
Books	35,453
eBooks	58,767
Digital Media	14,052
Electronic Databases	128
Periodicals	35



Circulation Statistics

2013-2014

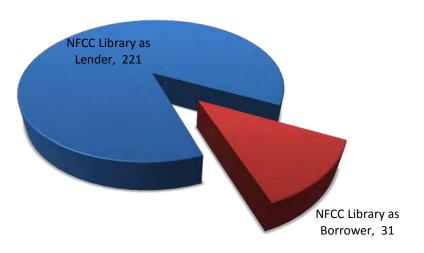
Circulation Statistics	2013-2014
Physical Materials	4,051
Databases Searches	68,963
eBooks	694
Online Catalog Searches	23,138
Gate Count	36,787



Interlibrary Loan Statistics

2013-2014

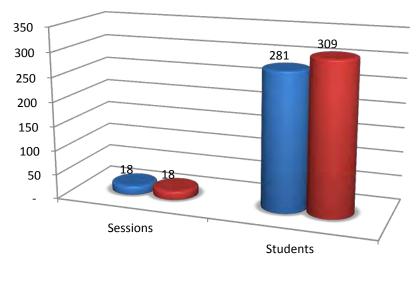
Interlibrary Loan	2013-2014
NFCC Library as Lender	221
NFCC Library as Borrower	31



Orientation Sessions

2013-2014

Orientation Sessions Provided	Fall 2013	Spring 2014
Sessions	18	18
Students	281	309



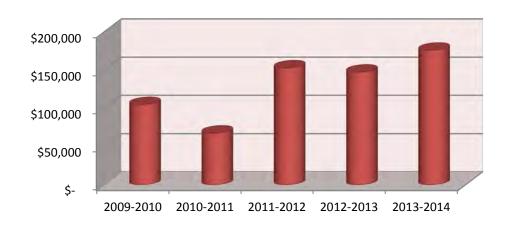




The Foundation

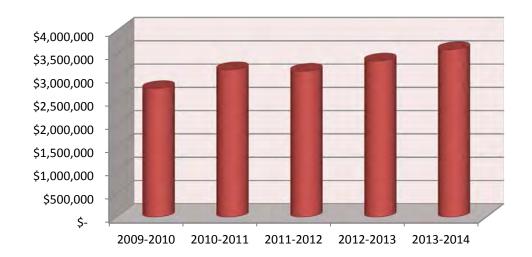
Scholarships Awarded


2(009-2010	20	10-2011	2	011-2012	2	012-2013	2	013-2014
\$	104,843	\$	67,830	\$	153,013	\$	147,419	\$	176,150



Foundation Assets`

2	2009-2010	2	2010-2011	2011-2012	2	2012-2013	2013-2014
\$	2,760,800	\$	3,164,631	\$ 3,132,899	\$	3,353,846	\$ 3,600,000





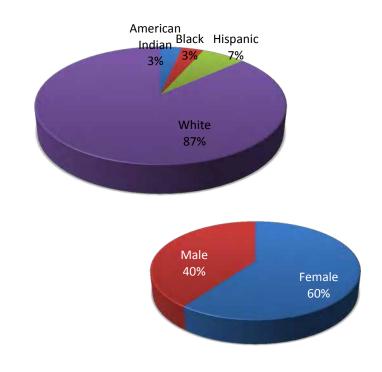
Faculty and Staff

Full-Time Faculty

2013-2014

By Gender & Ethnicity

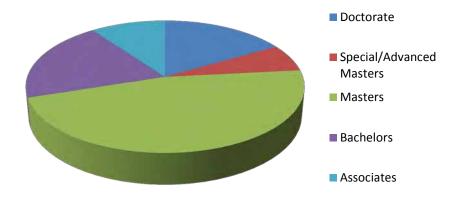
	Female	Male
American Indian	0	1
Asian	0	0
Black	0	1
Hispanic	0	2
White	18	8



Source: Florida College System, 2014 IPEDS Human Resource Survey, Part A

By Degree

Doctorate	5
Special/Advanced Masters	2
Masters	14
Bachelors	6
Associates	3
Less than Associates	0



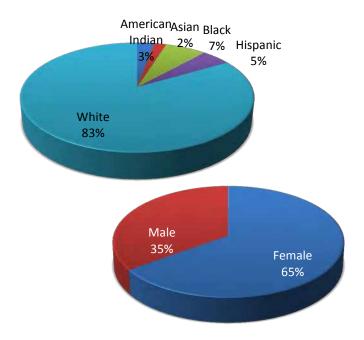
Source: Florida College System, The Fact Book, Table 18

Full-Time Staff

2013-2014

By Gender & Ethnicity

	Female	Male
American Indian	1	2
Asian	1	1
Black	3	4
Hispanic	2	3
White	60	26

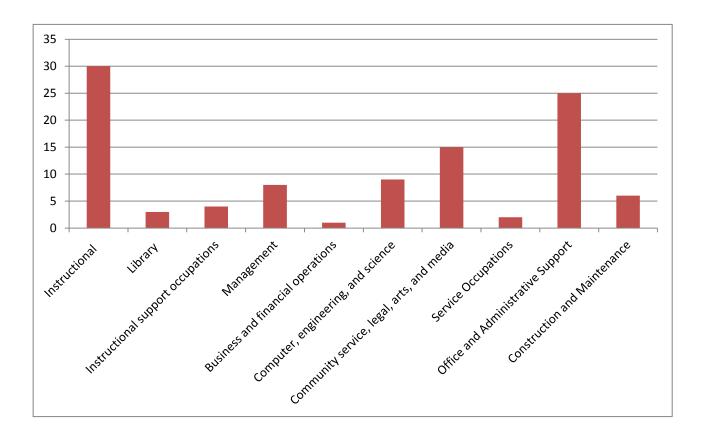


Source: Florida College System, 2014 IPEDS Human Resource Survey, Part B

Full-Time Faculty and Staff

By Occupation

Instructional	30
Library	3
Instructional support occupations	4
Management	8
Business and financial operations	1
Computer, engineering, and science	9
Community service, legal, arts, and media	15
Service Occupations	2
Office and Administrative Support	25
Construction and Maintenance	6

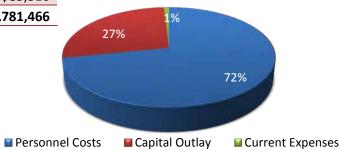




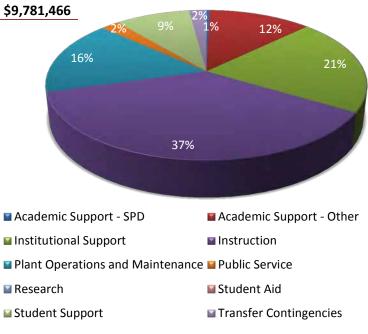
Finances

General Fund Budget

By Object			
	2013-2014	2014-2015	
Personnel Costs	\$6,704,704	\$7,024,650	
Capital Outlay	\$115,356	\$2,671,500	
Current Expenses	\$2,637,403	\$85,316	
Total	\$9,457,463	\$9,781,466	

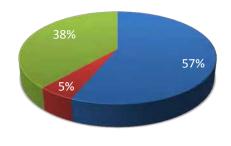


By Organizational Unit				
	2013-2014	2014-2015		
Academic Support - SPD	\$0	\$44,313		
Academic Support - Other	\$1,063,169	\$1,202,697		
Institutional Support	\$2,025,894	\$2,042,152		
Instruction	\$3,576,017	\$3,614,795		
Plant Operations and Maintenance	\$1,592,401	\$1,581,052		
Public Service	\$214,766	\$214,325		
Research	\$0	\$0		
Student Aid	\$0	\$0		
Student Support	\$764,735	\$877,821.00		
Transfer Contingencies	\$220,481	\$204,311		
Total	\$9,457,463	\$9,781,466		



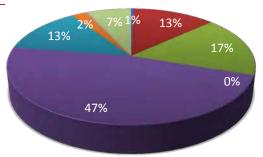
General Fund Expenditures

By Object			
	2012-2013	2013-2014	
Personnel Costs	\$5,733,813	\$6,301,080	
Capital Outlay	\$363,021	\$574,118	
Current Expenses	\$2,337,097	\$4,287,984	
Total	\$8,433,931	\$11,163,182	



Personnel Costs Capital Outlay Current Expenses

By Organizational Unit		
	2012-2013	2013-2014
Academic Support - SPD	\$42 <i>,</i> 885	\$53,354
Academic Support - Other	\$861,074	\$1,419,933
Institutional Support	\$1,597,249	\$1,907,474
Instruction	\$3,196,376	\$5,265,285
Plant Operations and Maintenance	\$1,668,964	\$1,467,060
Public Service	\$265,299	\$231,044
Research	\$0	\$579
Student Aid	\$49,110	\$52,130
Student Support	\$750,486	\$764,309
Transfer Contingencies	\$2,488	\$2,014
Total	\$8,433,931	\$11,163,182



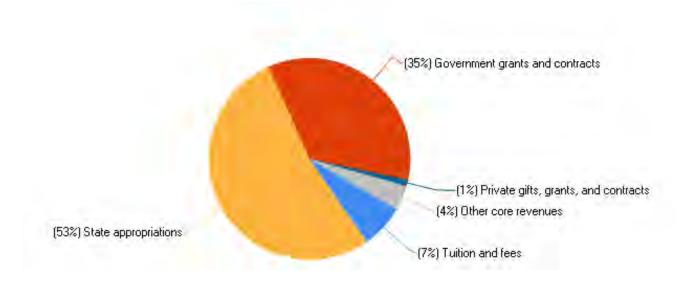
- Academic Support SPD Academic Support - Other Institutional Support
 - Instruction

Transfer Contingencies

- Plant Operations and Maintenance Public Service
- 🖬 Research 🖬 Student Aid
- Student Support

Percent Distribution of Core Revenues

Fiscal year 2013



Core Revenues per FTE Enrollment

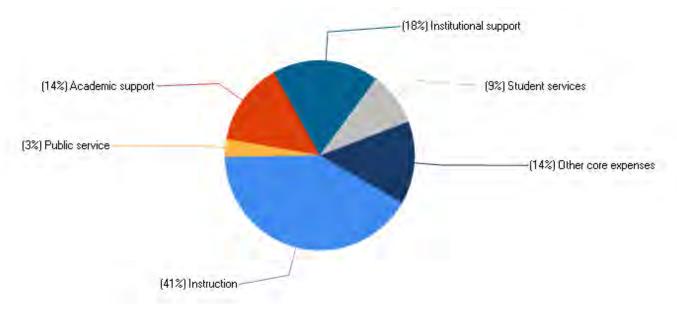
Fiscal year 2013

Tuition and Fees	\$83
State Appropriations	\$6818
Local Appropriations	\$0
Government Grants and Contracts	\$44594
Private Gifts, Grants and Contracts	\$166
Investment Return	\$14
Other Core Revenues	\$477

IPEDS Data Institutional Profile 2013-2014

Percent Distribution of Core Expenses

Fiscal year 2013



IPEDS Data Institutional Profile 2013-2014

Core Expenses per FTE Enrollment

Fiscal year 2013

Instruction	\$5,510
Research	\$0
Public Service	\$408
Academic Support	\$1,858
Institutional Support	\$2,348
Student Services	\$1,258
Other Core Expenses	\$1,910

IPEDS Data Institutional Profile 2013-2014



The District

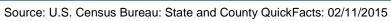
Hamilton County

Quick Facts	Hamilton County	Florida
Population, 2013	14,354	19,600,311
Persons under 18 years, 2013	19.0%	20.6%
White, 2013	62.6%	78.1%
Black or African American, 2013	33.9%	16.7%
American Indian and Alaska Native, 2013	0.9%	0.5%
Asian, 2013	0.8%	2.7%
Native Hawaiian and Other Pacific Islander, 2013		0.1%
Two More Races, 2013	1.8%	1.9%
Hispanic or Latino, 2013	9.3%	23.6%
White, not Hispanic or Latino, 2013	54.8%	56.4%
High school graduate or higher, % of persons 25+, 2009-2013	75.1%	86.1%
Bachelor's degree or higher, % of persons 25+, 2009-2013	9.4%	26.4%
Per capita money income in past 12 months, 2009-2013	\$16,295	\$26,236
Median household income, 2009-2013	\$37,716	\$46,956
Persons below poverty level, 2009-2013	23.6%	16.3%
Land area in square miles, 2010	513.79	53624.76
Persons per square mile, 2010	28.8	350.6









Jefferson County

Quick Facts	Jefferson County	Florida
Population, 2013	14,194	19,600,311
· · · · · · · · · · · · · · · · · · ·		20.6%
Persons under 18 years, 2013	17.5%	20.0%
White, 2013	62.0%	78.1%
Black or African American, 2013	35.6%	16.7%
American Indian and Alaska Native, 2013	0.4%	0.5%
Asian, 2013	0.4%	2.7%
Native Hawaiian and Other Pacific Islander, 2013		0.1%
Two More Races, 2013	1.5%	1.9%
Hispanic or Latino, 2013	4.1%	23.6%
White, not Hispanic or Latino, 2013	58.7%	56.4%
High school graduate or higher, % of persons 25+, 2009-2013	81.2%	86.1%
Bachelor's degree or higher, % of persons 25+, 2009-2013	16.9%	26.4%
Der serite meneu income in sest 12 menthe 2000 2012	¢21.104	¢26,226
Per capita money income in past 12 months, 2009-2013	\$21,184	\$26,236
Median household income, 2009-2013	\$44,170	\$46,956
Persons below poverty level, 2009-2013	17.2%	16.3%
Land area in square miles, 2010	598.1	53624.76
Persons per square mile, 2010	24.7	350.6
Source: U.S. Census Bureau: State and County QuickFacts: 02/11/2015		









Lafayette County

Quick Facts	Lafayette County	Florida
Population, 2013	8,848	19,600,311
Persons under 18 years, 2013	20.7%	20.6%
White, 2013	82.5%	78.1%
Black or African American, 2013	15.2%	16.7%
American Indian and Alaska Native, 2013	0.7%	0.5%
Asian, 2013	0.3%	2.7%
Native Hawaiian and Other Pacific Islander, 2013	0.1%	0.1%
Two More Races, 2013	1.3%	1.9%
Hispanic or Latino, 2013	12.6%	23.6%
White, not Hispanic or Latino, 2013	70.8%	56.4%
High school graduate or higher, % of persons 25+, 2009-2013	78.4%	86.1%
Bachelor's degree or higher, % of persons 25+, 2009-2013	9.3%	26.4%
Per capita money income in past 12 months, 2009-2013	\$18,660	\$26,236
Median household income, 2009-2013	\$39,722	\$46,956
Persons below poverty level, 2009-2013	20.2%	16.3%
Land area in square miles, 2010	543.41	53624.76
Persons per square mile, 2010	16.3	350.6









Source: U.S. Census Bureau: State and County QuickFacts: 02/11/2015

Madison County

Quick Facts	Madison County	Florida
Population, 2013	18,728	19,600,311
Persons under 18 years, 2013	20.3%	20.6%
White, 2013	58.7%	78.1%
Black or African American, 2013	39.0%	16.7%
American Indian and Alaska Native, 2013	0.7%	0.5%
Asian, 2013	0.3%	2.7%
Native Hawaiian and Other Pacific Islander, 2013		0.1%
Two More Races, 2013	1.3%	1.9%
Hispanic or Latino, 2013	5.0%	23.6%
White, not Hispanic or Latino, 2013	54.5%	56.4%
High school graduate or higher, % of persons 25+, 2009-2013	78.2%	86.1%
Bachelor's degree or higher, % of persons 25+, 2009-2013	9.7%	26.4%
Per capita money income in past 12 months, 2009-2013	\$15,538	\$26,236
Median household income, 2009-2013	\$33,833	\$46,956
Persons below poverty level, 2009-2013	22.5%	16.3%
Land area in square miles, 2010	695.95	53624.76
Persons per square mile, 2010	27.6	350.6
Source: U.S. Census Bureau: State	and County QuickFa	acts: 02/11/2015









Suwannee County

Quick Facts	Suwannee County	Florida
Population, 2013	43,734	19,600,311
Persons under 18 years, 2013	21.4%	20.6%
White, 2013	83.7%	78.1%
Black or African American, 2013	13.4%	16.7%
American Indian and Alaska Native, 2013	0.7%	0.5%
Asian, 2013	0.7%	2.7%
Native Hawaiian and Other Pacific Islander, 2013	0.1%	0.1%
Two More Races, 2013	1.4%	1.9%
Hispanic or Latino, 2013	9.1%	23.6%
White, not Hispanic or Latino, 2013	75.5%	56.4%
High school graduate or higher, % of persons 25+, 2009-2013	79.8%	86.1%
Bachelor's degree or higher, % of persons 25+, 2009-2013	9.8%	26.4%
Per capita money income in past 12 months, 2009-2013	\$18,431	\$26,236
Median household income, 2009-2013	\$35,698	\$46,956
Persons below poverty level, 2009-2013	23.6%	16.3%
Land area in square miles, 2010	688.55	53624.76
Persons per square mile, 2010	60.3	350.6

Source: U.S. Census Bureau: State and County QuickFacts: 02/11/2015









Taylor County

Quick Facts	Taylor County	Florida
Population, 2013	22,857	19,600,311
Persons under 18 years, 2013	19.0%	20.6%
White, 2013	75.8%	78.1%
Black or African American, 2013	20.9%	16.7%
American Indian and Alaska Native, 2013	0.9%	0.5%
Asian, 2013	0.8%	2.7%
Native Hawaiian and Other Pacific Islander, 2013		0.1%
Two More Races, 2013	1.7%	1.9%
Hispanic or Latino, 2013	3.9%	23.6%
White, not Hispanic or Latino, 2013	72.3%	56.4%
High school graduate or higher, % of persons 25+, 2009-2013	76.5%	86.1%
Bachelor's degree or higher, % of persons 25+, 2009-2013	11.6%	26.4%
Per capita money income in past 12 months, 2009-2013	\$17,045	\$26,236
Median household income, 2009-2013	\$36,356	\$46,956
Persons below poverty level, 2009-2013	16.7%	16.3%
Land area in square miles, 2010	1043.31	53624.76
Persons per square mile, 2010	21.6	350.6









Source: U.S. Census Bureau: State and County QuickFacts: 02/11/2015



Economic Impact



Business Perspective

NFCC Raises Consumer Spending



- NFCC employed 104 full-time and 55 part-time faculty and staff in the 2011-12 reporting year, with an annual payroll of \$6.5 million.
- In addition to payroll, NFCC spent \$5.8 million in FY 2011-12 for supplies and services, of which an estimated 41% was spent in the NFCC Service Area.

NFCC Generates New Income

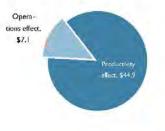
- NFCC payroll and spending for supplies and services generate a net impact of \$7.1 million in added income in the economy each year.
- The increased productivity of workers due to the accumulation of past and present NFCC skills in the NFCC Service Area workforce contributes approximately \$44.9 million in added income each year.

NFCC Creates a Skilled Workforce

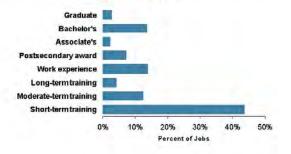
- NFCC activities encourage new business, assist existing business, and create long-term economic growth. The college enhances worker skills and provides customized training to local business and industry.
- An estimated 514,200 NFCC credits have accumulated in the NFCC Service Area workforce over the past 29-year period as former NFCC students (completers and non-completers) enter the regional workforce each year.

EMSI is a leading provider of socioeconomic impact and strategic planning tools to community and technical colleges in the US and Canada. Visit us at **www.economicmodeling.com** for more information. To see full documentation of the study, please contact the college.

Added Income in NFCC Service Area Due to NFCC (\$ Millions)



Projected 2022 Jobs by Skill Level in NFCC Service Area (%)







Social Perspective

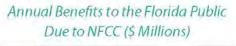
NFCC Increases State Income



- The activities of NFCC's 2011-12 student body will generate about \$3.8 million in labor income in the state economy each year.
- Once NFCC's current students become active in the workforce, they will promote business output, raise consumer spending, and increase property income in the state. All of this contributes an additional \$1.8 million in taxable income each year.
- Altogether, higher student income and associated effects on business productivity add \$5.6 million in income annually to the state economy.

NFCC Reduces Social Costs

 Education is statistically correlated with improved lifestyle behaviors, including reduced incidences of absenteeism, alcohol abuse, and smoking, lower probability of committing crime, and fewer welfare and unemployment claims.





- It is estimated that NFCC's 2011-12 student population will generate social savings to the Florida public equal to \$329,000 a year.
- These savings accrue to all state and local residents—students, homeowners, businesses, and taxpayers.



EMSI is a leading provider of socioeconomic impact and strategic planning tools to community and technical colleges in the US and Canada. Visit us at **www.economicmodeling.com** for more information. To see full documentation of the study, please contact the college.



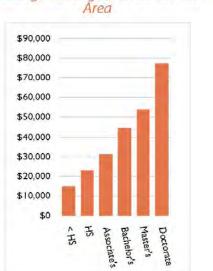
ECONOMIC IMPACT

Student Perspective

Education Will Pay You Back—For a Lifetime

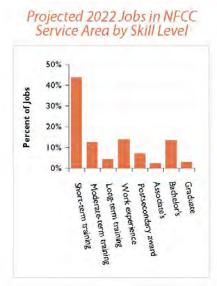


- Students enjoy an attractive 16.6% rate of return on their NFCC educational investment.
- Over the course of his or her working career, the average NFCC student's lifetime earnings will increase \$6.50 for every dollar invested in their NFCC education (in the form of tuition, fees, and forgone earnings).
- The average annual income of the typical associate's degree graduate in the NFCC Service Area at the midpoint of his or her career is \$31,100, 35% more than someone with a high school diploma.
- Over the course of a working lifetime, associate's degree graduates in the NFCC Service Area earn \$340,200 more than someone with a high school diploma (undiscounted).



Average Earnings in NFCC Service

Education Is Your Ticket to a Better Job



- By 2022 it is anticipated that there will be about 13,900 new and replacement jobs available in the NFCC Service Area.
- About 19% of these jobs will require an education level equal to an associate's degree or greater.
- Another 7% of available jobs in 2022 will require some kind of post-secondary certificate or vocational award.



EMSI is a leading provider of socioeconomic impact and strategic planning tools to community and technical colleges in the US and Canada. Visit us at **www.economicmodeling.com** for more information. To see full documentation of the study, please contact the college.





Taxpayer Perspective

NFCC Leverages Taxpayer Dollars

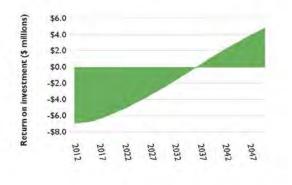
- An estimated 85% of NFCC students remain in Florida and contribute to economic growth. Students who enter the workforce expand the tax base by generating higher earnings and reducing social costs.
- Higher student earnings and associated increases in property income generate about \$627,300 in added tax revenue each year.
- State government will save approximately \$26,400 in avoided social costs each year, including savings associated with improved health, lower costs of law enforcement, and fewer welfare claimants.





NFCC Generates a Return on Public Investment


Long-term Return to State Taxpayers on their NFCC Investment



- State government allocated about \$7 million in support of NFCC in FY 2011-12.
- For every dollar appropriated by state government to NFCC, taxpayers will see a return with a cumulative added value of \$1.70 in the form of higher tax revenues and avoided social costs.
- State government will receive a rate of return of 5.7% on their investments in NFCC.

EMSI is a leading provider of socioeconomic impact and strategic planning tools to community and technical colleges in the US and Canada. Visit us at **www.economicmodeling.com** for more information. To see full documentation of the study, please contact the college.






College Rankings

Washington Monthly 2013 Community College Rankings

1	Saint Paul College (MN)			
2	North Florida Community College (FL)			
3	North Dakota State College of Science (ND)			
4	Wisconsin Indianhead Technical College (WI)			
5	Lawson State Community College (AL)			
6	Missouri State University-West Plains (M))			
7	Western Wyoming Community College (WY)			
8	Capital Area Technical College (LA)			
9	Snow College (UT)			
10	North Central Missouri College (MO)			

	Active & Collaborative Learning	Student Effort	Academic Challenge	Student-Faculty Interaction	Support for Learning	First-Year Retention Rate	Three-Year Graduation/ Transfer Rate	Credentials Awarded per 100 FTE Students
Saint Paul College (MN)	80.0	71.3	61.5	71.7	66.2	52.6	47.0	24.9
North Florida Community College (FL)	62.2	58.3	61.1	65.1	67.4	56.9	56.0	40.7
North Dakota State College of Science (ND)	64.1	47.0	55.7	60.1	52.4	71.4	46.9	60.2
Wisconsin Indianhead Technical College (WI)	62.5	54.3	58.8	59.1	51.7	65.4	50.8	44.4
Lawson State Community College (AL)	65.8	59.4	59.3	59.0	57.0	58.9	49.3	18.2
Missouri State University-West Plains (M))	56.5	58.8	54.0	59.2	57.9	59.2	49.8	40.5
Western Wyoming Community College (WY)	61.8	56.6	56.3	58.7	53.4	49.7	76.6	31.1
Capital Area Technical College (LA)	63.5	55.7	51.9	57.2	64.5	55.7	45.8	28.3
Snow College (UT)	65.2	50.8	52.4	53.7	55.2	54.6	74.3	43.8
North Central Missouri College (MO)		59.2	53.2	53.7	53.8	60.1	58.2	41.6



Glossary of Terms

Glossary of Terms

Academic Year – The fall, spring, and summer terms of overlapping calendar years. For example, fall 2006, spring 2007, and summer 2007 comprise the 2006-2007 academic year. This differs from the reporting year, which begins with summer and ends with spring.

Accreditation – Certification by an official review board that specific requirements have been met. NFCC is accredited by the Southern Association of Colleges and Schools (SACS).

Adult Basic Education (ABE) – Education for adults to help them attain basic or functional literacy skills.

Advanced & Professional (A&P) – A program area with courses designed to provide the first two years of course work leading to an advanced or professional degree (bachelors, masters, etc.). It includes general education and specialized lower-division courses necessary to transfer into a degree program.

Associate in Arts (AA) – A program of instruction that consists of courses offered to freshmen and sophomores. This degree will transfer to the state university system and is awarded when a student completes 60 hours of college credit along with specified performance requirements.

Associate in Applied Science (AAS) – A program of instruction with courses to prepare students for entry into employment. These courses are usually not transferrable to a baccalaureate program.

Associate in Science (AS) – A program of instruction with courses to prepare students for entry into employment or college transfer. These courses are more likely transferrable to a baccalaureate program than the AAS.

College Credit – The type of credit assigned to courses that are part of an organized and specified college degree or program.

Credit Hour – The number of contact hours for a course.

Dual Enrollment – Enrollment in two institutions at the same time, such as a college and high school, which allows students to earn both high school and college credit simultaneously.

Duplicated Headcount – A headcount measure by which students may be counted in more than one category. This measure usually describes the number of seats taken across multiple courses.

First Time in College (FTIC) – A student attending college for the first time with no prior credit toward a degree or formal award.

Full-time Equivalency (**FTE**) – A measure to describe various cohorts of students based on the number of student credit hours generated. FTE is computed by dividing the total number of credit or clock hours by 30.

Full-time Student – A student who is registered for 12 or more credit hours in the fall and spring semesters or four or more credit hours in the summer semester.

General Education Development (GED)Test – A measure designed to provide an opportunity for adults who have not graduated from high school to earn a State of Florida High School diploma by measuring the major academic skills and knowledge associated with a high school program of study.

Part-time Student – A student who is registered for less than 12 credit hours in the fall and spring terms or fewer than four credit hours in the summer term.

Postsecondary Adult Vocational Program (PSAV) – Job preparatory programs through which a student may receive a vocational certificate upon completion of instruction.

Postsecondary Vocational (PSV) – Vocational education for students who have left or completed high school and who are enrolled in an organized program of study for which credit is given toward an associate degree.

Reporting Year – The summer, fall, and spring terms of overlapping calendar years. For example, summer 2006, fall 2007, and spring 2007 comprise the 2006-2007 reporting year. This differs from the academic year, which begins with fall and ends with summer.

Returning Students – Students enrolled for the current term who were also enrolled in a prior term at the College.

Unduplicated Headcount – A headcount measure by which students are counted in only one category.

Vocational Certificate – The award for satisfactory completion of a program of study designed to prepare students for entry into an occupation.

Workforce Education Program – Training and/or retraining for adults who are out of school and already in the workforce.



Campus Directory

Campus Directory

General Information: (850) 973-2288 or go to <u>www.nfcc.edu</u>

Academic Affairs | (850) 973-1603 | academicaffairs@nfcc.edu

Academic Department Chairs

- Social Science, Business, Education, and Computer Science Sharon Brave Heart | (850) 973-1619 | <u>bravehearts@nfcc.edu</u>
- Communications, History, Humanities, Art, and Foreign Language Jason Welch | (850) 973-9415 | welchj@nfcc.edu
- Mathematics, Biological and Physical Science Dr. Michael Stine | (850) 973-1645 | <u>stinem@nfcc.edu</u>
- Developmental Education and Student Life Skills Efrain Bonilla | (850) 973-1718 | <u>bonillae@nfcc.edu</u>

Academic Success Center | (850) 973-1719 | asc@nfcc.edu

Administrative Services | (850) 973-1604 | <u>adminserv@nfcc.edu</u>

Admissions | (850) 973-1622 or 9405 | admissions@nfcc.edu

Advising - advising@nfcc.edu

- Allied Health | (850) 973-1662 | <u>bassd@nfcc.edu</u>
- Career and Technical Education | (850) 973-9440 | <u>dunkled@nfcc.edu</u>
- College Credit | (850) 973-9455 | wilkersonp@nfcc.edu
- Developmental Education | (850) 973-9455 | wilkersonp@nfcc.edu
- Student Support Services | (850) 973-9432 | <u>studentsupportservices@nfcc.edu</u>

Allied Health | (850) 973-1626 | alliedhealth@nfcc.edu

- Patient Care Technician
- Practical Nursing
- Registered Nursing

Alumni Affairs | (850) 973-9423 | alumni@nfcc.edu

Artist Series / Children's Theater | (850) 973-1653 | artistseries@nfcc.edu

Audio-Video Support | (850) 973-9456 | audiovisual@nfcc.edu

Auditorium (Van H. Priest Auditorium lobby) | (850) 973-9408

Auditorium Rental (Van H. Priest Auditorium) | (850) 973-9443 | huberts@nfcc.edu

Bookstore (Virtual Bookstore) | (850) 973-9437 | bookstore@nfcc.edu

Business Office | (850) 973-1610 or 9438

Campus Services (Maintenance) | (850) 973-9445 or 9444 | maintenance@nfcc.edu

Career Center | (850) 973-1623 | careercenter@nfcc.edu

College Advancement (PR/Marketing) | (850) 973-1653 | <u>news@nfcc.edu</u>

Community Theatre | (850) 973-9481 | belld@nfcc.edu

Computer Services, Campus | (850) 973-1672 | computerservices@nfcc.edu

Custodial Services | (850) 973-9421

Distance Learning | 973-1603 | distancelearn@nfcc.edu

Developmental Education Program | (850) 973-1718 | bonillae@nfcc.edu

Dual Enrollment | (850) 973-9450 or 9405 | dualenrollment@nfcc.edu

Duplication Center (on campus) | (850) 973-9420 | <u>duplication@nfcc.edu</u>

Emergency Medical Services | (850) 973-1673 | leggetta@nfcc.edu

Financial Aid | (850) 973-1621 | financialaid@nfcc.edu

Fitness and Wellness Center | (850) 973-1609 or 973-1639 | fitnesscenter@nfcc.edu

Food Services | (850) 973-9465 | foodservice@nfcc.edu

Foundation (NFCC, Inc.) | (850) 973-9423 | foundation@nfcc.edu

Human Resources | (850) 973-9448 | <u>humanresources@nfcc.edu</u>

Institutional Effectiveness | 973-1679 | taylors@nfcc.edu

Institutional Research | 973-1679 | taylors@nfcc.edu

Learning Resource Center | (850) 973-9411 | LRC@nfcc.edu

Library | (850) 973-1624 | library@nfcc.edu

Maintenance | (850) 973-9444 or 9445 | maintenance@nfcc.edu

Medical Administrative Specialist Program | (850) 973-1633 | lesleint@nfcc.edu

Nature Center (Ladell Brothers) | (850) 973-1645 | stinem@nfcc.edu

Ombudsman, Student | (850) 973-1619 | ombud@nfcc.edu

Patient Care Technician | (850) 973-1662 | <u>alliedhealth@nfcc.edu</u>

Personnel | (850) 973-9448 | humanresources@nfcc.edu

Practical Nursing | (850) 973-1662 | alliedhealth@nfcc.edu

President's Office | (850) 973-1618 or 1601 | president@nfcc.edu

Public Relations/Media | (850) 973-1653 | <u>news@nfcc.edu</u>

Public Safety Academy | (850) 973-1617 | criminaljustice@nfcc.edu

Purchasing | (850) 973-1675 | purchasing@nfcc.edu

Recruitment and Student Development | (850) 973-1623 | recruitment/studentdevelopment@nfcc.edu

Registered Nursing (A.D.N.) | (850) 973-1662 | <u>alliedhealth@nfcc.edu</u>

Registrar | (850) 973-9469 | registrar@nfcc.edu

Resource Development | (850) 973-9423 | foundation@nfcc.edu

Scholarships (Foundation) | (850) 973-9423 | foundation@nfcc.edu

Security Office | (850) 973-0280

Sentinel Cafe (Snack Bar) | (850) 973-9496 | foodservice@nfcc.edu

Student Center | (850) 973-9481 | studentcenter@nfcc.edu

Student Clubs/Organizations | (850) 973-9481 | studentclubs/organizations@nfcc.edu

Student Disability Services | (850) 973-1683 | studentdisabilityservices@nfcc.edu

Student Support Services | (850) 973-1683 | studentsupportservices@nfcc.edu

Testing Center | (850) 973-9451 | testing@nfcc.edu

Transcripts/Records | (850) 973-1612 | transcripts@nfcc.edu

TTY Phone Access | (850) 973-1611

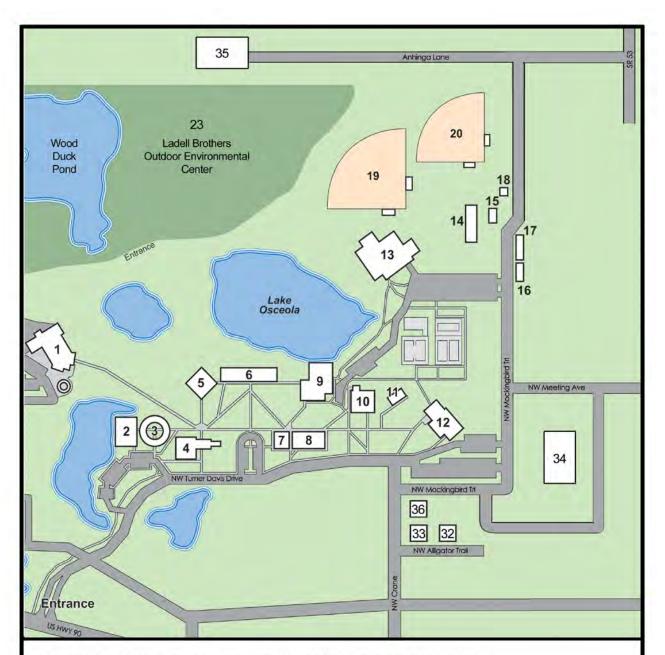
Veteran Affairs | (850) 973-1622 | veteranaffairs@nfcc.edu

Vocational Programs | (850) 973-9455 | vocationalprograms@nfcc.edu

Wardlaw-Smith-Goza Conference Center | (850) 973-9423 | foundation@nfcc.edu

Webmaster (www.nfcc.edu) | (850) 973-9424 | webmaster@nfcc.edu

Campus Map



NORTH FLORIDA COMMMUNITY COLLEGE CAMPUS MAP

- 1. Van H. Priest Auditorium
- 2. Administrative Services Building
- 3. Walter L. Bishop Administration Building
- 4. Marshall Hamilton Library
- 5. Technology Center
- 6. College Preparatory Education/ Mathematics Classrooms
- 7. Business Education Building
- 8. General Classrooms/Faculty Offices

- 9. Student Center
- 10. Fine Arts Building/Faculty Offices
- 11. Hardee Center for the Arts
- 12. Colin P. Kelly Fitness Center
- 13. Career and Technical Center
- 14. Warehouse
- 15. Greenhouse
- 16. Testing Center
- 17. Maintenance Building

- 18. Warehouse
- 19. Sentinel Baseball Field
- 20. Frank Cantey Softball Field
- 23. Ladell Brothers Environmental Center
- 32. College Advancement/Artist Series
- 33. University Programs/Saint Leo Office
- 34. Morris G. Steen Jr. Science Learning Cntr
- 35. Public Safety Academy
- 36. Government Relations Office